

EU Twinning Project on Statistics in Jordan

Quality management 1.3.6: Quality and metadata

Mission in Jordan 4<sup>th</sup> – 7<sup>th</sup> December 2023

Karin Blix, Quality Coordinator Statistics Denmark, kwb@dst.dk







### We will be talking about

- Quality in statistics
- The quality framework that we work within
- Quality management in Statistics Denmark
- Metadata management in Statistics Denmark















### **Quality in statistics**

- ISO, an international body for formulating standards, has defined quality as: "Degree to which a set of inherent characteristics fulfils requirements".
- Quality in statistics is the set of properties the statistic needs to have to fulfil the users' needs.
- Our starting point is the users and their needs









+ 401









### Frameworks for quality

#### EU

- ESS Code of Practice (CoP)
- Quality assurance framework

# EUROPEAN STATISTICS Code of practice Argenting the National Statistical Authorities Between the National Statistical Authorites Betweee

#### Outside EU

- UNs Fundamental principles
- UNs Generic Statistical Law
- UNs NQAF (National Quality Assurance Framework)

Department of Statistic

OECD: Good Statistical Practices

TWINNING

• ISO 9000

Union to Jordan

Delegation of the European

• EFQM Excellence model – Europeans Foundation for Quality Management







(a)

STATE DATA AGENCY

uality Assurance Framework of th uropean Statistical System



Recommendation of The OFCD Council on

GOOD STATISTICA PRACTICE

GUIDELINES FOR THE TEMPLATE FOR

### **Quality management in SD**

- European frame
  - ESS CoP and ESS QAF
  - Peer Reviews
- Local frame Quality policy
  - Quality awareness in dissemination of statistics
    - Dissemination of press releases and other publications
    - Documentation of statistics, other metadata, user involvement
  - Quality awareness in production of statistics
    - EU-cooperation, guidance from the methods division, guality reviews
    - Extensive use of administrative registers
- In practice the management system builds on three pillars
  - Metadata (e.g. quality assurance of documentation of statistics (quality reports))
  - Quality (internal quality reviews)
  - Standardisation process model (GSBPM)









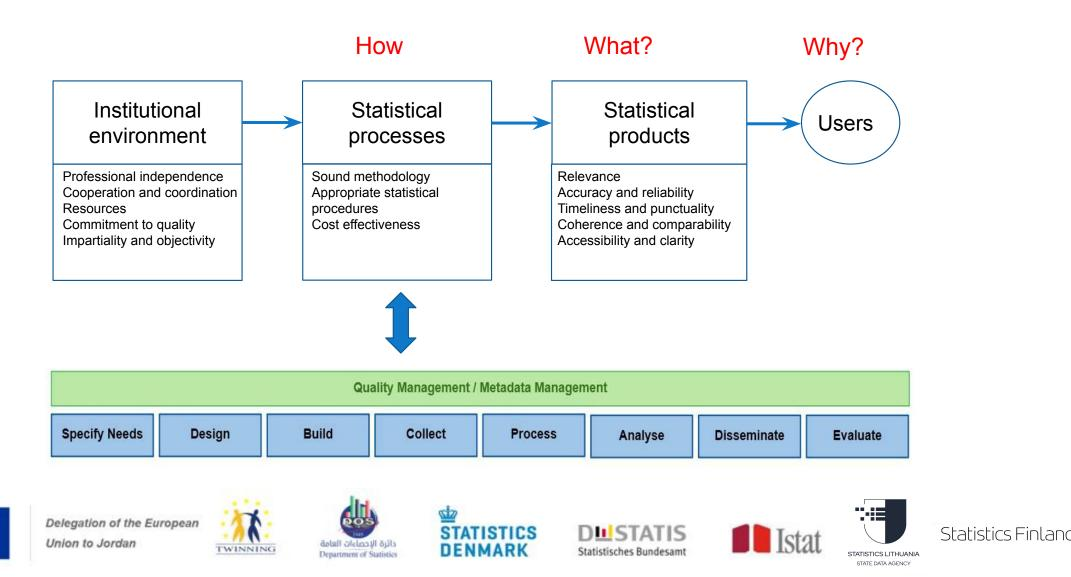


eurostat

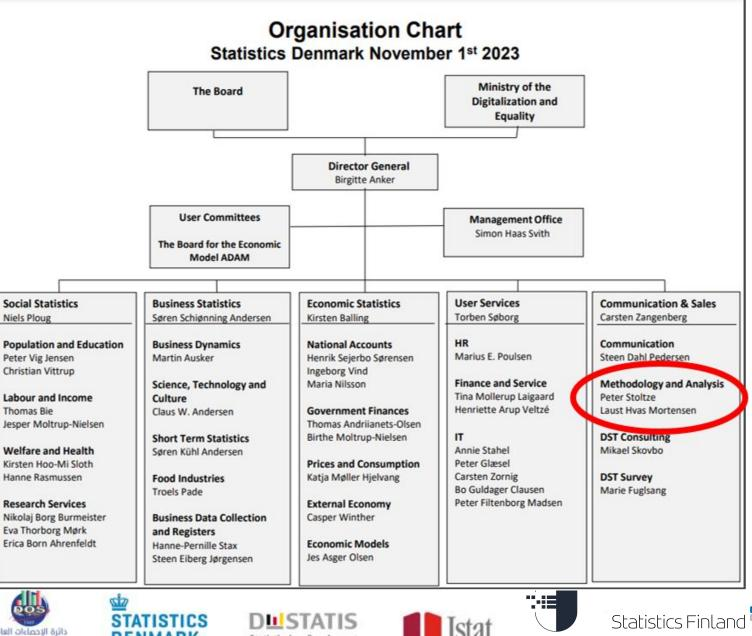




### **European statistics – quality frame**



### **Organisation I**





Delegation of the European Union to Jordan





DENMARK Statistisches Bundesamt

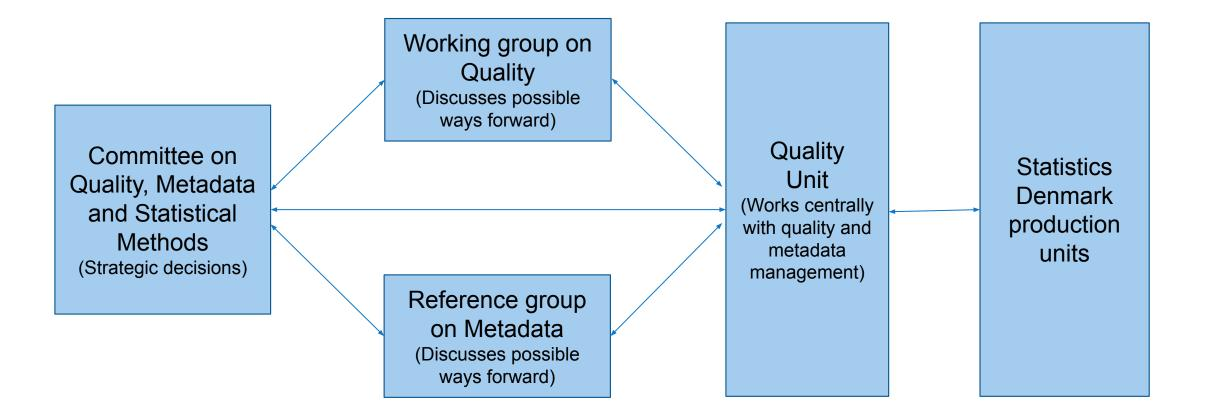






STATE DATA AGENCY

### **Organisation II**



















### **Quality management in SD**

- European frame
  - ESS CoP and ESS QAF
  - Peer Reviews
- Local frame Quality policy

Delegation of the European

- Quality awareness in dissemination of statistics
  - Dissemination of press releases and other publications
  - Documentation of statistics, other metadata, user involvement
- Quality awareness in production of statistics
  - EU-cooperation, guidance from the methods division, guality reviews
  - Extensive use of administrative registers
- In practice the management system builds on three pillars
  - Metadata (e.g. quality assurance of documentation of statistics (quality reports))

Statistics

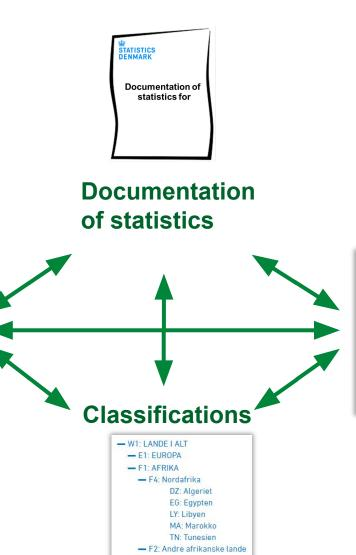
TATISTICS LITHUANIA TATE DATA AGENCY

Quality (internal quality reviews)

tandardisation procession



### Metadata vision



#### **Documentation of** registers and variables

ID	-	VA	R_1	T	PE	AAR_	FRA	AAR_T	1L		LAN	D	
1	ID	-	VAR	_1	ТҮР	E A	AR_F	RA AA	R_T	11		LAN	D
2	1	ID	1	VAR_	1	ТҮРЕ	AA	R_FRA	AA	R_TIL		1	AND
3	2	1	ID	V	AR_1	TY	PE	AAR_F	RA	AAR_	TIL		LAND
4	3	2	1		25564	ŧ.	5	200	8	201	3		Danmark
5	4	E.	2	1	72639	)	22	200	4	201	6	-227	22
6	5	4	3				4	201	0	201	0		Ghana
7	e	5	4		34621		5	000	1	999	9		Tyskland
8	7	e	5		52485	5	4	201	0	999	9		Libyen
9	8	7	6	1	28815	5	4	200	3	200	4		Belgien
1	9	8	7		50655	5		200	7	999	9		Danmark
-	1	g	8	1	74111		5	200	9	200	9		Angola
n		1	9		59992	2	2	200	1	201	3		Polen
1	r		10	1	1	-	3	199	8	200	9		Schweiz
		r					14					10	÷.
			n		44589	)	3	200	9	200	9		Danmar

... in Colectica

#### Concepts

**Personbil**: Car designed for carriage of a maximum of nine persons including the driver. Usually, a passenger car has white license plates, but can also be provided with yellow license plates. A passenger car can be driven by anyone with a valid B license.

**Varebil**: Car designed for carriage of goods and has a permissible total weight of no more than 3,500 kg. Is provided with yellow or partially yellow license plates. Can be driven by anyone with a common category B license.



Delegation of the European Union to Jordan













### Two types of metadata

#### Structural metadata

- · Used to identify statistical data
- Headlines, variable names, unit of measure, reference time etc.
- Must go together with statistical data
- Impossible to interpret statistics without it

#### Statistics without metadata

2 881 620
2 908 337
0.00.172
2 868 172

#### ...with <u>structural</u> metadata

All Denmark	2018Q3
Men	2 881 620
Women	2 908 337

#### Real estate market value


One-family houses	2016
Brøndby	2 868 172
Vallensbæk	2 976 785

#### Describes content, statistical processing, relevance etc.

- Can be detached from the statistical output
- Quality Reports is a type of reference metadata
- ...so is methodological metadata

**Reference metadata** 

#### ...and <u>reference</u> metadata





Delegation of the European Union to Jordan







### Vision: Metadata used in the entire production process



			Overarchi	ing Processes			
Specify needs	Design	Build	Collect	Process	Analyse	Disseminate	Evaluate
1.1 Identify needs	2.1 Design outputs	3.1 Reuse or build collection instruments	4.1 Create frame and select sample	5.1 Integrate data	6.1 Prepare draft outputs	7.1 Update output systems	8.1 Gather evaluat inputs
1.2 Consult and confirm needs	2.2 Design variable descriptions	3.2 Reuse or build processing and analysis components	4.2 Set up collection	5.2 Classify and code	6.2 Validate outputs	7.2 Produce dissemination products	8.2 Conduct evalua
1.3 Establish output objectives	2.3 Design collection	3.3 Reuse or build dissemination components	4.3 Run collection	5.3 Review and validate	6.3 Interpret and explain outputs	7.3 Manage release of dissemination products	8.3 Agree an action
1.4 Identify concepts	2.4 Design frame and sample	3.4 Configure workflows	4.4 Finalise collection	5.4 Edit and impute	6.4 Apply disclosure control	7.4 Promote dissemination products	
1.5 Check data availability	2.5 Design processing and analysis	3.5 Test production systems		5.5 Derive new variables and units	6.5 Finalise outputs	7.5 Manage user support	
1.6 Prepare and submit business case	2.6 Design production systems and workflow	3.6 Test statistical business process		5.6 Calculate weights			
		3.7 Finalise production systems		5.7 Calculate aggregates			
				5.8 Finalise data files			

#### Input

- Surveys

- Validation
- Visual inspection
- Aggregation

			•
SHARE THIS PAGE	Labour Force Surv	еу	
SUBPAGES Statistical presentation Statistical processing Relevance Accuracy and reliability Timeliness and punctuality Comparability Accessibility and clarity	The purpose of the Labour Force Survey (LFS) is giving a description of the Labour markst status of the population. The ES gives insight how many secole are employed, unemployed or outside the labour force (eccommonia) insight. The LFS also manages to measure information like how many people are working part lime, how many hows men in the 20 ar 436 and the second second second second second second labour market voxid like to have a job. The LFS has been conducted yeary in one TR4 and from 1954 the survey has seen conducted continuously throughout the war.	Contact Info Labour Market, Social Statistics Time Cordes 445 39173 467 togetatak Geta SPDF Labour Force Survey	
Outpu	Statistical presentation Large parts of Datalsh society were closed down as a result of COUN-19 in the middle of Narch 2020 and Again In the semployment and the superployment. It is still not yet in the LFS engloyment and unemployment. It is still not yet in the LFS engloyment and unemployment. It is still not yet in the LFS engloyment and unemployment. It is still not yet in the LFS engloyment and unemployment. It is still not yet in the LFS engloyment and unemployment. It is still not yet in the LFS engloyment and unemployment. It is still not yet in the LFS engloyment and unemployment. It is still not yet in the LFS engloyment and unemployment. It is still not yet in the LFS engloyment and unemployment in addition. COVID in the data collection for the LFS.	the shutdown, have greatly affected the labor mar own what the effect of the recent shutdown will ha 19 may have affected the composition of the res	Documentation of statistics
Jutpu	11		
- Doc	umentatio	on of $/$	
stati	istics	-	
- Con	cepts, cla	ssificat	ions,

- etc.
- Documentation of registers and variables for researchers











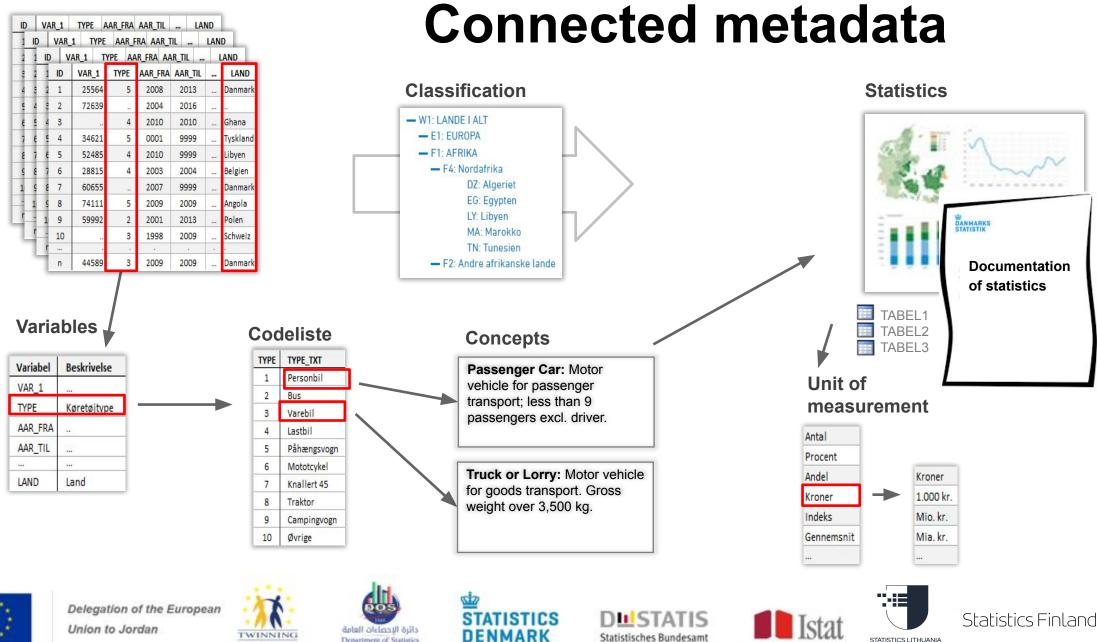




#### **Microdata**

TWINNING

Department of Statistics



Statistisches Bundesamt

STATISTICS LITHUANIA STATE DATA AGENCY



Klassifikationer og kodelister

**PowerBi** 

Statistikbanken

Begreber og variabler

Kontakt Kvalitetsenheden

Dataserier

Om Metadatabanken

Søg Q

Administration

#### Kør som bruger:



#### Velkommen til Metadatabanken

Med Metadatabanken får du:

- Én indgang til fire typer af metadata
- Mulighed for at se en række sammenhænge mellem de forskellige metadata
- Metadata organiseret både alfabetisk og efter Danmarks Statistiks emnestruktur

Metadatabanken samler eksisterende metadata primært fra Colectica, Times, Moduldata og FSE's grunddatabank, som så vidt muligt er knyttet sammen. Metadata omfatter:

- Statistikdokumentationer
- Fælles begreber
- Klassifikationer og kodelister
- Dokumentation af dataserier og variabler

#### Gå direkte til:

- Statistikker med tilknyttede metadata
  - Efter emne
  - Alfabetisk
- Forskningsdata (grunddata)
  - Efter emne
  - Alfabetisk
- Klassifikationer
  - Efter emne

STATE DATA AGENCY

• Alfabetisk















### **Quality Assurance of metadata**

#### Documentation of statistics

Each publication of statistics must be covered by updated reference metadata, wherein the content, processing
and five quality dimensions (relevance, accuracy and reliability, timeliness and punctuality, comparability and
accessibility and reliability) is elaborated in detail

#### Classifications and code lists

• Ad hoc, but equally systematic in its practice. Whenever a classification or code list needs to be created or updated, a peer who specialises in compliance with Neuchâtel, assists the responsible statistician with understanding, which classification object types are necessary, to load a classification into Colectica.

#### Statistical concepts

Delegation of the European

Union to Jordan

• Statistical concepts are meant to be shared between statistical products. Therefore, they must rely on agreed upon definitions and be described in an appropriate manner.

#### Documentation of data series and variables

• Within documentation of data series and variables, the establishment of quality assurance procedures is a work-in-progress, to be decided later.

Statistics I

TE DATA AGENCY



### **Quality management in SD**

- European frame
  - ESS CoP and ESS QAF
  - Peer Reviews
- Local frame Quality policy

Delegation of the European

- Quality awareness in dissemination of statistics
  - Dissemination of press releases and other publications
  - Documentation of statistics, other metadata, user involvement
- Quality awareness in production of statistics
  - EU-cooperation, guidance from the methods division, quality reviews
  - Extensive use of administrative registers
- In practice the management system builds on three pillars
  - Metadata (e.g. quality assurance of documentation of statistics (quality reports))

Statistics

TATISTICS LITHUANIA TATE DATA AGENCY

Quality (internal quality reviews)

Standardisation - procession of the European

TWINNING



### **Quality reviews in SD**

- Started in SD in 2015
- In 2023 three statistical products
- Review by team of experts

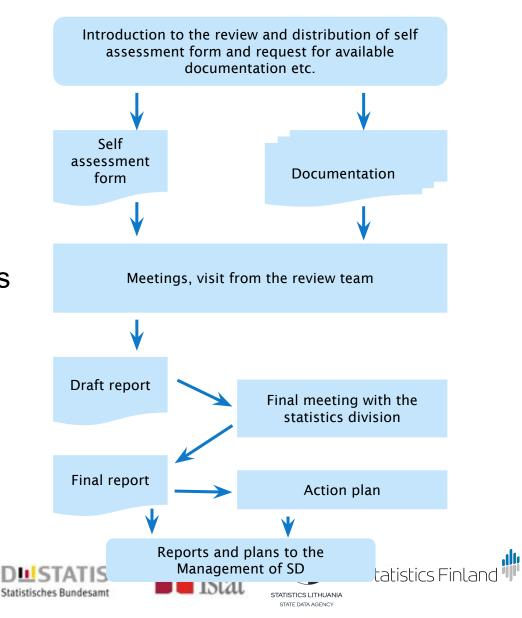
Delegation of the European

Union to Jordan

- Self assessment based on Code of Practise
- Review of user needs and the fulfilment of these
- Review of production processes GSBPM used to assist
- Report with quality review and recommendations
- The division in charge submits an action plan
- The quality unit follows up on the action plans

TWINNING

Department of Statistic





### **Quality reviews**

- Choosing statistical products for quality reviews
  - Through the quality assurance process of documentation of statistics

Statistics

TATISTICS LITHUANIA STATE DATA AGENCY

- Through the wishes of the directors and other stakeholders
- Self-assessment of compliance of CoP
- Each of the indicators of CoP from principle 4 are evaluated
- QAF is used for inspiration on the level of single statistics
- Degree of compliance
  - A Most of the demands fulfilled, including documentation
  - B Some of the demands fulfilled, but still some missing
  - C Only few of the demands fulfilled, much missing
  - X not relevant

Delegation of the European

Union to Jordan

Review of the production process using GSBPM to assist





EU Twinning Project on Statistics in Jordan

## Thank you for your attention and support





