

Welfare statistics- Data and Needs

Carole Feldmann Welfare and Crime Statistics



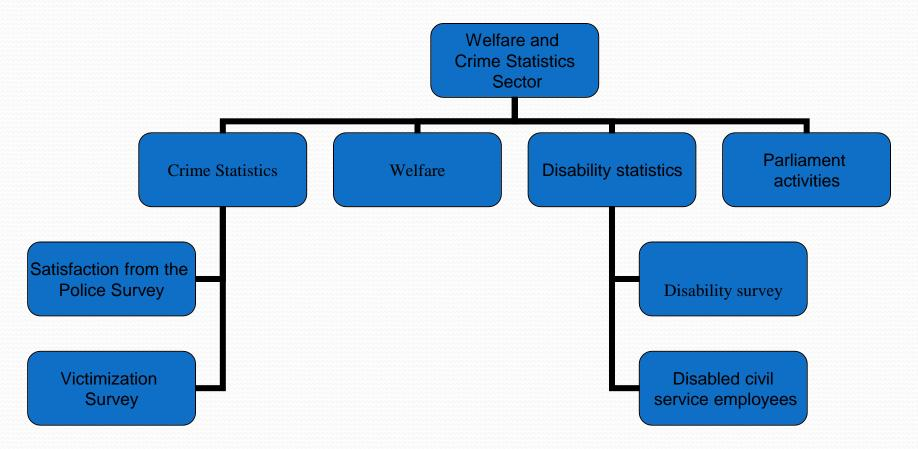
What in the presentation?

- Welfare and Crime Statistics Sector
- Files from the Ministry of Welfare and Social Affairs (MOLSA)
- Data from official publications
- Special projects
- Data Needs

Welfare and Crime Statistics



Department





Administrative files - the Ministry of Welfare and Social Affairs

- Persons registered at local social departments
- Placement and Settings in welfare facilities
- Youth Protection Authority
- Juvenile Probation Service
- Adult Probation Service
- Visually and Hearing impaired Registry



Linkage with other CBS sources

- Various welfare files
- Accusations
- Population Registry
- Income from work
- Education (first, second and tertiary)
- Census
- Localities, Socio-economic Index
- Abortions



Data from official publications

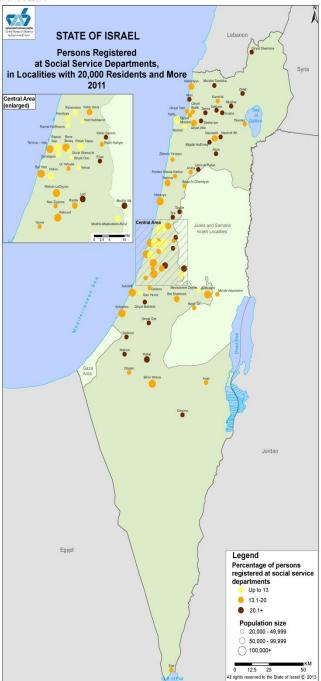
General highlights and some output examples



Registered at local social services

- 1out of every 6 people in the general population in Israel is registered at social services departments
- 1out of every 4 people in the Arab population
- 1out of every 3 people aged 65 and over
- 1 out of every 2 people aged 75 and over
- 1out of every 2 Ethiopian immigrant

7.1

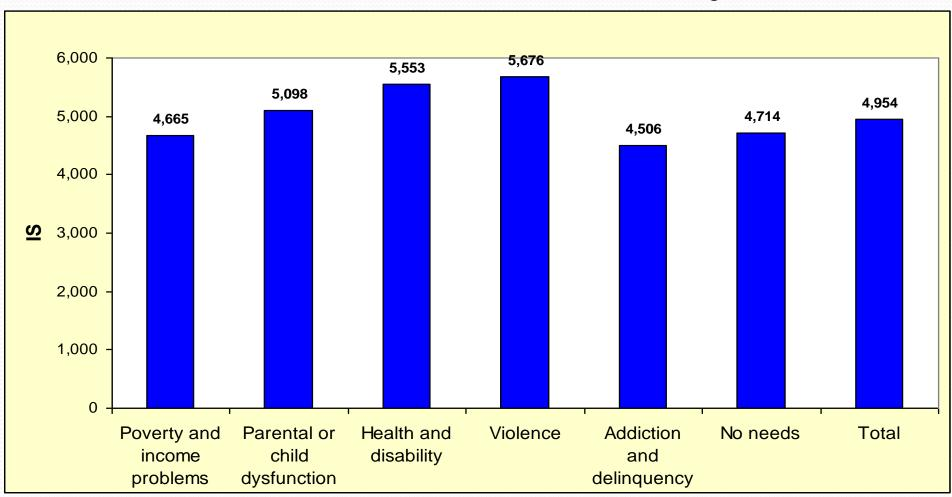




Average gross monthly wage of employee and main type of need for application 2010



average gross monthly wage: IS 8,430 minimum wage: IS 3,850





Special projects

some output examples



Follow-up on alumni of Youth Protection Authority out-of-home Placements in Israel

- Research population: Born in 1983, placed in YPA out-of-home Placements
- Follow-up: 7 years up to 25 years birthday
- Reference points: Background data, Placement data, Outcomes data
- Control group PSM



Education data by gender and group 2000-2007, percentages

	Boys		Girls	
	YPA	Control group	YPA	Control group
In the education system at age 16-19	20.7	***73.6	39.6	***82.9
Completed 12 years of schooling	15.4	***69.4	30.2	***82.2
Matriculation eligibility	2.9	***38.0	1.3	***48.6
Studied at least one year in tertiary education	2.3	***26.6	3.4	***34.3



Abortion data by group 2000-2007, percentages

	YPA	Control group
Percent with at least one abortion	35.6	***8.2
First abortion by age 18	22.6	1 0.0
²⁰ First abortion by age	54.7	1 0.0
Percent with at least two abortions	16.1	12.1



Follow-up on alumni of Youth Protection Authority out-of-home Placements in Israel

What are the factors affecting and predicting the variance in employment characteristics among Youth Protection Authority graduates?

Variable	Odds Ratio (95% C.I)	מרכזית לסטטיסטיקה Central Bureau of الإحصاء المركزية		
Religion (Jew)				
Arab	0.775(0.366-1.643)	-0.254		
Origin (Israeli born)				
Born abroad	1.141(0.620-2.102)	0.132		
Nb of children in the family	0.935(0.845-1.034)	-0.067		
Socio-economic index	1.047(0.878-1.248)	0.046		
Parent's marital status (not married one to each other)				
married one to each other	0.947(0.553-1.620)	-0.055		
first age at the YPA	1.084(0.845-1.390)	0.080		
last age at the YPA	1.001(0.654-1.533)	0.001		
Nb of settings	0.817(0.544-1.226)	-0.202		
Years in the settings	1.358(1.079-1.709)	**0.306		
Completed 12 years of schooling	2.226(1.169-4.238)	**0.800 *		
Work at 16-19 age	1.420(0.767-2.631)	*0.351		
One of the parents convicted	0.427(0.229-0.797)	**-0.851		
Conviction up to 17 year old	1.467(0.880-2.446)	ਰ ਼⊲0.384		



Recidivism of juvenile delinquants

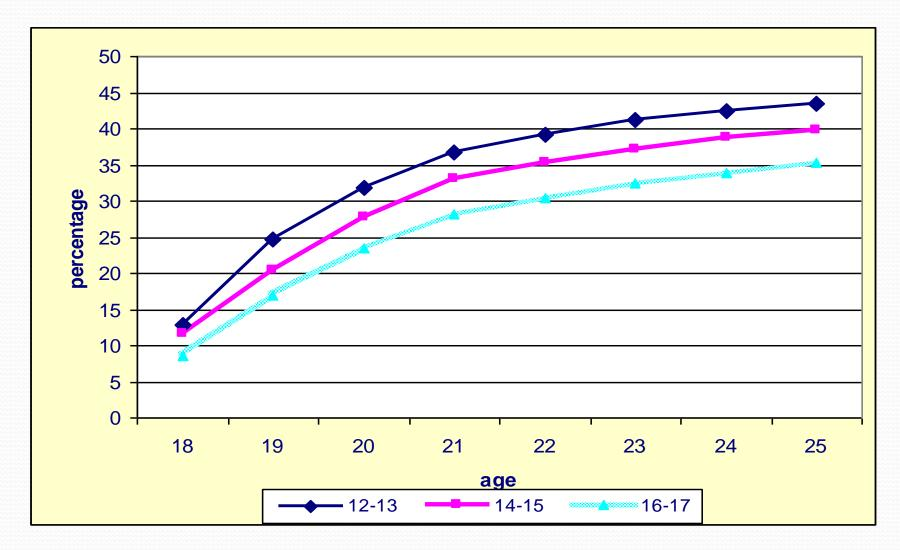
 The police has to referal all the juvenile delinquants to the Juvenile Probation Service

 Research population : referal to Juvenile Probation Service (boys only (

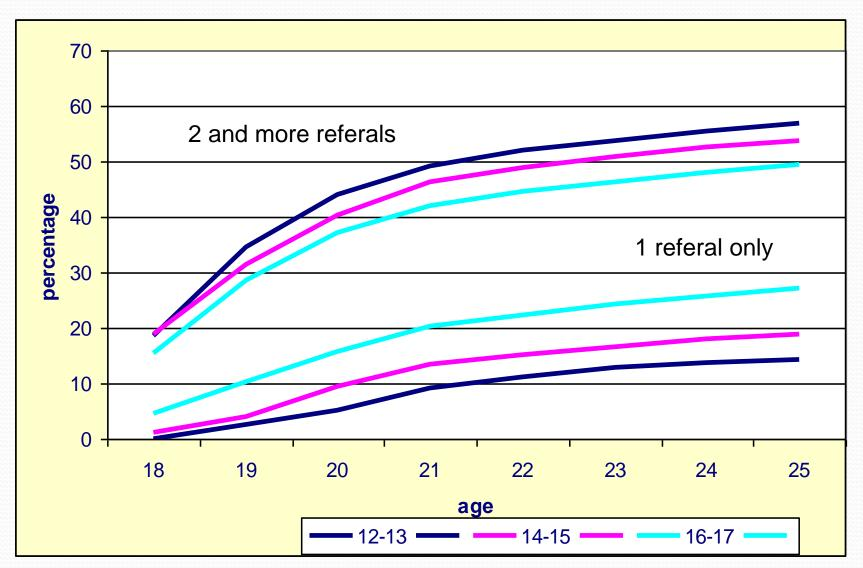
Period of Recidivism Inquiry: age 18-25



Percentage of Recidivism by first referal age



Percentage of Recidivism by first referal age and number of referals





Data Needs

- Higher quality of administrative files data
- Adding Qualitative data in administrative files
- Receiving data with up-to-date information at reference period
- Receiving data with history of changes over time



Thank You