

Environmental expenditures of industry in Finland

Study visit of Israeli Central Bureau of Statistics on Environmental accounting 25 – 27 August 2014

Eila Salomaa



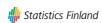
Environmental expenditures of industry in Finland

Contents

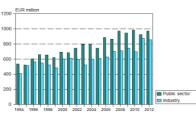
- Definitions EU, OECD
- Variables SBS regulation
- Classifications
- Coverage in Finland, the frame
- Data collecting, annual survey
- Data processing
- Results
- Publishing/Reporting

Eila Saloma

27.8.2014



Investment and operating expenditure for environmental protection in Finland



27.8.2014

Statistics Finland	
11-1-1-1-1-1-1-1-1-1-1-1-1-1-1-1-1-1-1-1	
Definition - SBS / Eurostat manual (2005)	
 Environmental protection is an action or activity (which involves the use of equipment, labour, manufacturing 	
techniques and practices, information networks or products) where the main purpose is to collect, treat,	
reduce, prevent, or eliminate pollutants and pollution or any other degradation of the environment resulting from	
the operating activity of the company.	
SBS = Structural business statistics	
Ela Salomas 27.8.2014	
Statistics Finland	
H Comment of the Comm	
Definition - EU /Environmental accounting (538/2014)	
 "environmental protection expenditure" means the economic resources devoted by resident units to environmental protection. 	
Environmental protection includes all activities and actions which have as their main purpose the prevention, reduction and	
elimination of pollution and of any other degradation of the environment. Those activities and actions include all measures taken in order to restore the environment after it has been	
degraded. Activities which, while beneficial to the environment, primarily satisfy the technical needs or the internal requirements	
for hygiene or safety and security of an enterprise or other institution are excluded from this definition;	
Ela Satornaa 27.8.2014	
Statistics Finland	
All Statistics (Illiana	
Definition - Eurostat/OECD	
Environmental protection includes all <u>purposeful</u> activities	
directly aimed at the prevention, reduction and elimination of pollution or any other degradation of the	
environment resulting from the production or consumption process.	
Ela Saloreaa 27.8.2014	




Variables - SBS regulation

- Investment in equipment and plant for pollution control and special anti-pollution accessories (mainly 'end-of-pipe' equipment)
- Investment in equipment and plant linked to cleaner technologies ("integrated technology")
- Total current expenditure on environmental protection
- Excluded: calculated costs such as depreciation

SBS = Structural business statistics EU regulation since the 1990's

Statistics Finland

Environmental protection expenditure in industry



ila Salamaa 27.9.2014



Classifications

- Environmental domains: CEPA 2000
- Economic activities: NACE Rev. 2

Eila Salomaa 27.8.2014

Statistics Finland	
Allocation of environmental investments in 2012	
Wester Manage Cther 5 % ment and soland	
groun devater protection 22 % Air end climate	
Climate production 45 % Westewrater mana-gement	
28 % Eile Salomaa 27 8.2014	
Statistics Finland	
Coverage in Finland, the frame	
■ Activities: NACE Rev.2 classes 05 – 36	
 mining and quarrying manufacturing industry	
 energy and water supply industries Size >= 1 employees 	
The frame:About 20 000 establishments (local units)	
(Call Cints)	
Eila Salomaa 27.8.2014	
Statistics Finland	
Data collecting, annual survey	
 Establishments selected from the register of SBS Stratified sampling, big companies with polluting impact 	
best represented in the sample	

■ Sample size about 2000 local units (establishments)

27.8.2014

• Internet, > 90 % of the responses • excel and pdf versions available

• Questionnaires:

Statistics Finland	
Data processing	
 About 95 % of the answers are received and saved electronically 	
Checking the data of the answersData editing	
selective editing being developedData processing	
 Integrated system of the Environment and Energy unit SAS programs 	
Ela Saloreaa 27.8.2014	
Statistics Finland	
Results presented	
by expenditure type	
by economic activity	
by environmental domainair, water, waste, other	
 Various aggregations used in reporting 	
Ella Saloreaa 27.8.2014	
Statistics Finland	
Environmental protection expenditure by industrial sector	
Other industries	
■2011	
Metal industry 2010 2010 2009 Chemical and mineral industry 2005	
Forest industry	

Forest industry

Environmental protection expenditure (MEUR) Eila Salomaa

27.8.2014

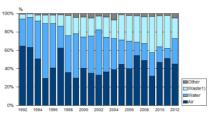
Statistics Finland

Industry	Air	Water	Waste 1)	Other	Total
·	EUR thousa	nd			
Mining and quarrying	3363	19453	18500	4537	45853
Food products, beverages and tobacco	501	6645	2892	15	1005
Textiles, wearing apparel, leather products and shoes	0	0	12	0	1
Wood, products of wood and cork	722	1401	461	165	274
Paper and paper products	7669	29608	286	788	3835
Printing and reproduction of recorded media	0	430	0	0	43
Refined petroleum, rubber and plastic products	14106	2974	4982	132	2219
Chemicals and chemical products	11488	3631	12170		
Glass, clay and stone products	4496	1401	3096	201	919
Basic metals	32129	16468	17556	136	6628
Fabricated metal products	63	0	0	15	7
Electronic and electrical equipment	736	30	10	0	77
Machinery n.e.c., repair and installation of machinery	2799	1337	59		421
Transport equipment	25	0	151	15	19
Other manufacturing	0	0	192		19
Energy supply	57504	334	5311		7141
Water collection, treatment and supply	0	0	2059	0	205
Industry total	135602	83711	67736	14562	30161

Eila Salomaa 27.8.2014

Statistics Finland

Environmental protection investment by environmental domain in the Finnish industry



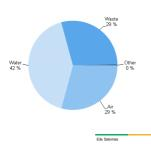
1) Includes waste management and soil and groundwater protection

Eila Salomaa 27.8.201

27.8.2014

Statistics Finland

Allocation of running and maintenance expenditure of environmental protection in 2012



Statistics Finland	
Current expenditure on environmental protection	
in industry	
700 EUR milion	
500	
400 — — — — — — — — — — — — — — — — — —	
200 - Cother operating	
100 - expenditure Running and maintenance	
1992 1994 1996 1998 2000 2002 2004 2006 2008 2010 2012	
Ela Sabresa 27.8.2014	
Cartistics Finland	
Statistics Finland	
Publishing /Reporting	
Nationally	
Statistics Finland's websiteEnvironment Statistics Yearbook	
Statistical Yearbook	
Eurostat / EUAccording to the SBS regulation	
Eurostat /OECDEurostat/OECD Joint Questionnaire	
• Eurostaty Occos sonit Questionnaire	
Ela Salomaa 27.8.2014	
the Statistics Finland	
Thank you	
Eila.Salomaa@stat.fi	
Elia Sabresa 27.5.2014	