Culture and National Church

Museums and cultural heritage

Libraries

Films and media

Theatres

Culture, economy and structure

National Church







Museums and cultural heritage

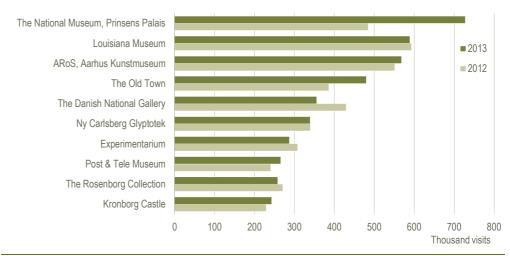
13.4 million visits to museums

In 2013, admission rates of Danish museums reached 13.4 million visitors. Of the 258 museums included in the statistics, 131 are subsidized by the state. Museums subsidized or owned by the state had 10.7 million visitors in 2013, equal to 80 per cent of the total number of visitors in 2013. In 2013, the zoological and botanical gardens had a total of 5.8 million visitors.

Prinsens Palais the most visited museum

Prinsen Palais, which is a part of the National Museum of Denmark account for the highest admission rates of 728,000 visitors. With a total of 589,000 visitors, The Art museum Louisiana is now ranked as number two.

Figure 1 Museums - the ten highest admission rates



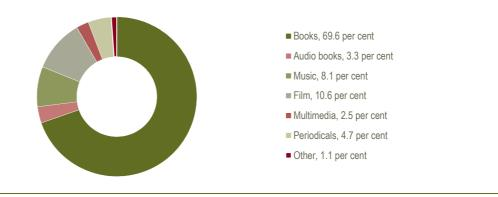
www.statbank.dk/mus

Libraries

Danes borrow fewer books

The population continue to visit public libraries, but they do not borrow as many books as before. Lending of physical books was 28.5 million in 2013, which is 0.9 million fewer loans than the year before. This is a decrease of 3 per cent. In the same period, downloads of e-books from public libraries raised with 180.000 downloads equivalent to 14 per cent. Total loans and downloads were thus 2 per cent less than the year before. If we go one year further back, the growth in downloads meant that total loans and downloads of books grew 0.2 per cent.

Figure 2 Lending from public libraries. 2013



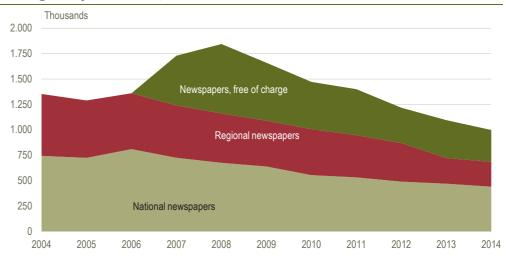
www.statbank.dk/bib1

Films and media

Another fall in the circulation of daily newspapers from 2013-2014

In comparison with 2013, the circulation of newspapers on weekdays had fallen by 88,000. One of the reasons for this fall was the shutdown of the free of charge newspaper 24Timer. In 2013, 24Timer had a circulation on weekdays of 130,000. Conversely, the daily circulation of the free of charge newspaper MetroXpress increased from 243,000 in 2013 to 313,000 in 2014.

Figure 3 Average daily circulation, total

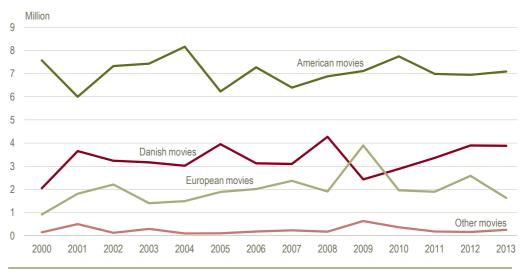


www.statbank.dk/dagblad

Decrease in the number of tickets sold for films

From 2012 to 2013 the number of tickets sold for films screened at Danish cinemas saw an decrease of 5 per cent and reached 12.9 million tickets sold. The number of tickets sold for American films showed a modest increase of 2 per cent, to 7,1 million tickets in 2013. In 2013, the three films seen by most people were *Kvinden I buret*, *Jagten* and *The Hobbit: The Desolation of Smaug*. Danish films accounted for 30 per cent of all tickets sold in 2013. This is an increase of 2 percentage points compared to the previous year. The most popular Danish film was *Kvinden I buret* selling 691,000 tickets in 2013.

Figure 4 Tickets sold for movies

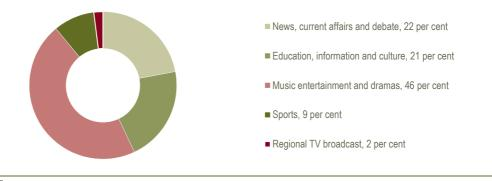


www.statbank.dk/bio

Minor fall in daily television viewing

January is the month of the year, where the Danes over 3 years watch the most television. On average, the Danes watch TV in January for 3 hours and 32 minutes a day. In 2014, July was the month with least time spent in front of the television by 2 hours and 24 minutes of TV viewing. Compared to 2013, the Danes watched less TV in every month of 2014 except July and August. Music, entertainment and dramas are watched almost half of the time that Danes spend watching TV (46 per cent).

Figure 5 Television viewing by program type. 2013



■ Table 173

Theatres

The audience of state subsidized theatres trickle away

Admissions to state subsidized theatres reached a number of 2,0 mill. during the season of 2013/2014 which is 39,000 less than the previous season. In state subsidized theatres there were 587 productions in 2013/2014 and 585 productions in 2012/2013.

Million 2,5 2.0 1,5 1.0 0.5 0.0 02/03 03/04 04/05 05/06 06/07 07/08 08/09 09/10 10/11 11/12 12/13

Figure 6 Admissions to state-subsidizes theatres

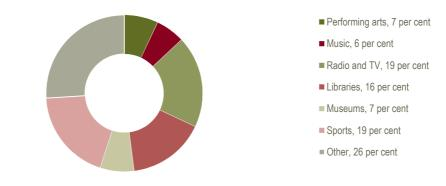
www.statbank.dk/teat1, teat2 and teat3

Culture, economy and structure

Sports, Radio and TV receive the largest shares of public funding

Public funding for cultural activities for 2014 was DKK 23.1 billion. This is an increase compared to 2013, where funding totaled DKK 22.7 billion. The distribution of funding between various cultural domains is only changed slightly from 2013. In 2014, the largest proportions of funding are allocated to *Sports* (19 per cent), *Radio and TV* (19 per cent), and *Libraries* (16 per cent).

Figure 7 Public subsidies to cultural activities. 2014



www.statbank.dk/bevil02

Municipalities and government support different cultural domains

In 2014, the central government provided 57 per cent of the public funding for cultural activities, while local municipalities provided the remaining 43 per cent. These proportions are the same as in 2013. Central government and local municipalities support different cultural domains. The municipal funds account for almost 80 per cent of public funding for sports and libraries, while public support primarily is funded by the central government for performing arts and museums. Radio and TV are entirely funded by the central government, while public funding for music is distributed almost equally between the central government and the municipalities.

Public funding for culture is mainly in the form of operating grants

The distribution of public funding by financing type is virtually unchanged from 2013. In 2014, 85 per cent of public funding for culture is in the form of operating grants while construction works receive 7 per cent and projects 6 per cent. The rest is distributed between distribution support (1.8 per cent) and personal grants (1.3 per cent).

National Church

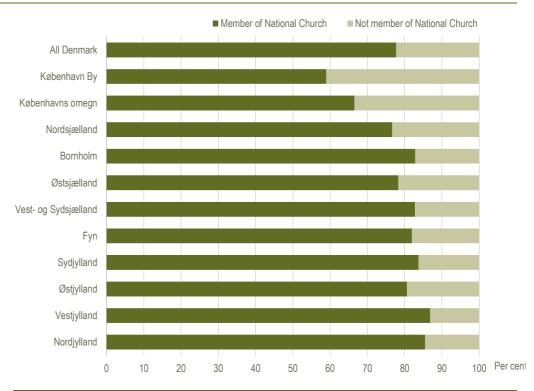
Fewer members of the Evangelical Lutheran Church in Denmark

An increasing number of people have decided not to be members of the Evangelical Lutheran Church in Denmark. The share of the Danish population with membership was 77.8 per cent on 1 January 2015. The share shows a falling tendency and made up 78.4 per cent in 2014. The share was 83.4 per cent ten years ago.

Largest membership of the Evangelical Lutheran Church in Denmark is seen in Western Jutland

The share of members of the Evangelical Lutheran Church in Denmark differs among the various regions of Denmark. The region accounting for the highest number is Vestjylland, followed by Nordjylland and Sydjylland. The region with the lowest number of members is København by, followed by Københavns omegn and Nordsjælland.

Figure 8 Membership of the Evangelical Lutheran Church. 1 January 2015



www.statbank.dk/km6

| Table 154 | Danish National Archives and provincial archives. 2013 | | | | | | | |
|--|--|-------------------------|---------------|-------------------|-----------------|--|--|--|
| | Collections | Material received under | Reading rooms | Written inquiries | Permanent staff | | | |
| | Size at the end of the year | delivery schemes | Visitors | | | | | |
| | thousand metres | metres | thousands — | number | | | | |
| Archives total | 435 | 3 513 | 31 | 14 386 | 197 | | | |
| Danish National Archives Provincial archives in: | 261 | 2 982 | 18 | 6 412 | 119 | | | |
| Copenhagen ¹ | - | - | - | - | - | | | |
| Odense | 20 | - | 4 | 333 | 7 | | | |
| Viborg | 75 | 11 | 5 | 7 175 | 32 | | | |
| Aabenraa | 21 | 32 | 2 | 287 | 7 | | | |
| Industrial Archives | 58 | 488 | 2 | 179 | 17 | | | |
| Danish Data Archives | - | - | - | - | 15 | | | |

¹ From 2012 the provincial archives in Copenhagen has been merged with Danish National Archives.

Source: Danish National Archives www.statbank.dk/arkiv01

| Table 155 | Admissions to zoological gardens and botanical gardens, etc. | | | | | | |
|-----------|--|-------------|-------|--|--|--|--|
| | | 2012 | 2013 | | | | |
| | Total number of zoological gardens | 27 | 28 | | | | |
| | _ | thousands — | | | | | |
| | Admissions total Of which: | 4 447 | 5 750 | | | | |
| | Københavns Zoo | 1 106 | 1 434 | | | | |
| | Danmarks Akvarium, Den Blå Planet | 124 | 1 087 | | | | |
| | Aalborg Zoo | 411 | 469 | | | | |
| | Odense Zoo | 376 | 381 | | | | |
| | Givskud Zoo | 321 | 317 | | | | |
| | Randers Regnskov | 315 | 272 | | | | |
| | Jesperhus Resort | 233 | 225 | | | | |
| | Knuthenborg Safaripark | 223 | 223 | | | | |
| | Ree Park - Ébeltoft Safari Gravlev | 185 | 183 | | | | |
| | Nordsømuseet, Nordsøen Oceanium | 183 | 160 | | | | |
| | Jyllands Park Zoo | 155 | 158 | | | | |
| | AQUA Silkeborg | 131 | 129 | | | | |
| | Kattegatcentret | 133 | 125 | | | | |
| | Skandinavisk Dyrepark, Nødager | 87 | 71 | | | | |
| | Guldborgsund Zoo & Botanisk Have | 55 | 70 | | | | |
| | Den Geografiske Have | 71 | 58 | | | | |
| | Blåvand Zoo | | 57 | | | | |
| | Fjord- og bæltcentret i Kerteminde | 51 | 56 | | | | |
| | Øresundsakvariet | 50 | 44 | | | | |
| | Jyllandsakvariet | 48 | 44 | | | | |
| | Odsherred Zoo - Dyrepark | 50 | 42 | | | | |
| | Skærup Zoo | 36 | 37 | | | | |

Note: Figures on the individual zoological gardens include zoological gardens for which the number of visitors has been stated for both years and have had more than 30,000 visitors in 2013 only. Admissions total include all zoological gardens.

www.statbank.dk/mus

| Table 156 | Admissions to mu | seums | | | |
|--|------------------|----------|---|-----------|--------|
| | 2012 | 2013 | | 2012 | 2013 |
| Total number of museums | 274 | 258 | Museum Østjylland, Randers | 50 | 43 |
| Cultural historical museums | 167 | 144 | Bork Vikingehavn | 42 | 43 |
| Art museums | 53 | 47 | Lemvig Museum | 44 | 43 |
| Natural science museums | 3 | 4 | Steno Museet | 40 | 43 |
| Museum like institutions | 51 | 63 | | | |
| | | | b. Art museums, total | 3 441 | 3 28 |
| Admissions (thousands) | | | Of which: | | |
| a. Cultural historical museums, total | 6 741 | 6 519 | Louisiana Museum for Moderne Kunst | 593 | 589 |
| Of which: | | | ARoS, Aarhus Kunstmuseum | 551 | 568 |
| Prinsens Palais | 484 | 728 | Statens Museum for Kunst | 430 | 356 |
| Den Gamle By | 386 | 480 | Ny Carlsberg Glyptotek | 340 | 339 |
| Post & Tele Museum | 241 | 266 | Arken Museum for Moderne Kunst | 119 | 158 |
| Rosenborgsamlingen | 271 | 258 | Skagens Museum | 132 | 100 |
| Kronborg Slot | 229 | 243 | Designmuseum Danmark | 83 | 95 |
| Frilandsmuseet | 289 | 235 | KUNSTEN Museum of Modern Art Aalborg | 74 | 92 |
| Frederiksborg Slot | 213 | 197 | Kunstmuseet Trapholt | 85 | 8 |
| Egeskov Slot | 188 | 195 | KØS Museum for Kunst i Det Offentlige Rum | 90 | 73 |
| Vikingeskibsmuseet | 116 | 121 | Thorvaldsens Museum | 61 | 59 |
| Fiskeri- og Søfartsmuseet | 113 | 118 | Ordrupgaard | 63 | 56 |
| Museet på Koldinghus | 112 | 103 | Museum Jorn | 25 | 53 |
| Museet Ribes Vikinger | 48 | 102 | Glasmuseet. Ebeltoft | 42 | 41 |
| Arbejdermuseet | 107 | 95 | Johannes Larsen Museet | 45 | 41 |
| Dansk Landbrugsmuseum Gl. Estrup | 97 | 94 | Davids Samling | 37 | 41 |
| Gammel Estrup Herregårdsmuseet | 97 | 94 | Davido Garining | 0. | • |
| Horsens Historiske Museum | 76 | 92 | c. Natural science museums, total | 307 | 322 |
| Fregatten Jylland | 102 | 91 | Of which: | | - |
| H.C. Andersens Hus | 80 | 90 | Statens Naturhistoriske Museum | 175 | 177 |
| Amalienborg Museet Christian VIII's Palæ | | 81 | Naturama | 78 | 63 |
| Danmarks Jernbanemuseum | 98 | 80 | Naturhistorisk Museum | 53 | 59 |
| Den Fynske Landsby | 81 | 79 | Fur Fossiler | 43 | 53 |
| Museum Østjylland, Ebeltoft | 71 | 78 | i ui i ossiici | 40 | 30 |
| Kroppedal Museum | 65 | 74 | d. Museum like institutions, total | 2 797 | 3 231 |
| Nyborg Slot, Danehofslottet | 53 | 73 | Of which: | 2 191 | 3 23 |
| Valdemars Slot, Herregårdsmuseum | 64 | 68 | | 308 | 287 |
| | 65 | 68 | Experimentarium Pet Kongoligo Christianshora | 240 | 191 |
| Hjerl Hedes Frilandsmuseum | 80 | 67 | Det Kongelige Christiansborg | 189 | 190 |
| Marstal Søfartsmuseum | | | Carlsberg Besøgscenter | | |
| Møntergården | 55 65 | 67 66 | Det Danske Filminstitut/ Museum og Cinematek | 104 68 | 105 |
| Øhavsmuseet | 65 | 66 | Gavnø Slot | | 75 |
| Andelslandsbyen Nyvang | 63 | 63 | Danfoss Universe | 106 | 74 |
| Tøjhusmuseet | 40 | 63 | Guinness World Record Museum | 80 | 67 |
| Det Kongelige Bibliotek Bog- og Fotomuse | | 63 | Ripley's Believe it or not | 62 | 58 |
| Københavns Museum | 56 | 60 | Esrum Kloster og Møllegård | 69 | 58 |
| Sønderborg Slot | 53 | 51 | Kunsthal Charlottenborg | 21 | 55 |
| Liselund Gl. Slot | 50 | 51 | Naturbornholm | 53 | 51 |
| Museumscenter Hanstholm | 52 | 51 | Historiecenter Dybbøl Banke | 53 | 51 |
| Frøslevlejrens museum | 48 | 50 | H. C. Andersen Eventyrhuset | 47 | 44 |
| Vejle Museum | 0 | 50 | Det Mystiske Eksperimentarium | 52 | 44 |
| Moesgård Museum | 102 | 50 | Bornholms Middelaldercenter | 44 | 42 |
| Holbo Herreds Kulturhistoriske Centre | 23 | 50 | Voergård Slot | 35 | 4 |
| Danmarks Tekniske Museum | 48 | 46 | Sophienholm | 40 | 4 |
| Lyngvig Fyr | 44 | 44 | | | |
| | | | a-d. Total admission | 13 286 | 13 352 |

Note: Figures on the individual museum include museums for which the number of visitors has been stated for both years. Figures for each museum category include all museums. The table includes museums with more than 40,000 visitors in 2013 only.

www.statbank.dk/mus

| Table 157 | Public libraries, key figures | |
|---|---|---|
| | 2012 | 2013 |
| | loan | |
| All materials Books Talking books Music recordings Animated pictures Multimedia Other materials | 42 291 658 29 427 062 1 404 446 3 444 472 4 481 917 1 069 581 481 992 | 39 789 902 28 548 762 1 304 904 2 814 072 3 941 387 855 101 426 141 |
| Serial publications | 1 982 188 | 1 899 535 |
| All materials Books Talking books Music recordings Animated pictures Multimedia Other materials | stock - 20 993 143 17 031 273 433 343 2 466 052 507 133 206 478 247 796 subscribers | 20 371 127 16 540 867 419 962 2 350 209 522 352 198 746 245 276 |
| Serial publications | 101 068 | 93 715 |
| Uses of electronic ressources | 14 304 031 | 9 785 602 |
| Expenditure, materials | 325 998 | 333 018 |
| | | |

www.statbank.dk/bib1

| Table 158 | Public libraries by activity | |
|--|------------------------------|-------------|
| | 2012 | 2013 |
| | number — | |
| Main libraries | 97 | 97 |
| Branch libraries | 353 | 353 |
| Mobile libraries | 33 | 33 |
| Servicespot | 77 | 87 |
| | hours | |
| Main libraries, weekly opening hours | 4 762 | 5 823 |
| Branch libraries, weekly opening hours | 16 931 | 21 137 |
| Mobile libraries, opening hours | 631 | 623 |
| | number | |
| Active borrowers total | 1 767 473 | 1 752 988 |
| Active borrowers, domestic municipalitie | s 1 555 070 | 1 552 833 |
| Active borrowers, other municipalities | 212 403 | 200 155 |
| Visitors | 36 523 888 | 36 042 929 |
| Website visits | 26 470 579 | 28 169 285 |
| Website pages visited | 169 402 255 | 155 223 572 |
| Audience workstations | 5 199 | 5 320 |
| Audience workstations with internet | 4 981 | 5 116 |
| Libraryserved institutions | 14 378 | 14 413 |
| Librarians, FTE | 1 962.1 | 1 909.2 |
| Other academic staff, FTE | 184.0 | 182.0 |
| Clerical staff, FTE | 1 465.3 | 1 429.5 |
| Other staff, FTE | 291.6 | 280.3 |

www.statbank.dk/bib2 and bib8

| Table 159 | Research libraries | | |
|-------------------------------------|--------------------|------------|-------------|
| | | 2012 | 2013 |
| | | hours — | |
| Weekly opening hours, main librar | у | 1 411 | 1 438 |
| Filialernes samlede åbningstid, tin | | 2 300 | 3 102 |
| Seats with tablespace | | 9 422 | 10 437 |
| | | sqm | |
| Audience area | | 87 001 | 87 381 |
| Closed storage area | | 75 913 | 75 785 |
| Total building area | | 205 168 | 205 709 |
| | | number — | |
| Audience workstations | | 1 378 | 1 283 |
| Website visits | | 9 011 553 | 10 302 392 |
| Website pages visited | | 96 755 790 | 131 451 001 |
| Active borrowers | | 245 943 | 236 570 |
| Visitors | | 4 570 130 | 4 633 026 |
| Loaner requests | | 709 098 | 758 216 |
| Reference requests | | 231 842 | 238 993 |
| Exhibitions | | 188 | 143 |
| Events | | 231 | 353 |
| User education, perfomed lessons | | 8 974 | 10 320 |
| User education, number of pupils | | 93 991 | 109 101 |
| | | FTE | |
| Staff total | | 1 310 | 1 327 |
| Research librarians | | 137 | 150 |
| Librarians | | 450 | 451 |
| Assistants | | 334 | 334 |
| Other academic staff | | 192 | 179 |
| Other staff | | 198 | 214 |
| Staff of which in the employment s | scheme | 71 | 67 |

www.statbank.dk/forsk1

| Table 160 | Daily ne | ewspap | oers | | | | | | | | | |
|--------------------------------------|----------|--------|-------------|-----------|---------|------|----------|-------|----------|---------|------|------|
| | | Numb | er of daily | / newspap | oers | | | | Circula | ation | | |
| | W | | | (| Sundays | | Weekdays | | | Sundays | | |
| | 2012 | 2013 | 2014 | 2012 | 2013 | 2014 | 2012 | 2013 | 2014 | 2012 | 2013 | 2014 |
| | | | | | | | | | — thousa | ands —— | | |
| Daily newspapers, total ² | 33 | 32 | 32 | 12 | 11 | 11 | 1 248 | 1 194 | 1 106 | 764 | 701 | 667 |
| By size of circulation: | | | | | | | | | | | | |
| Under 10 000 | 9 | 9 | 9 | 1 | - | - | 60 | 56 | 54 | 2 | - | - |
| 10 000-19 999 | 10 | 9 | 11 | 1 | 2 | 2 | 135 | 101 | 145 | 13 | 13 | 30 |
| 20 000-29 999 | 2 | 2 | 1 | 1 | - | - | 48 | 62 | 26 | 22 | 19 | - |
| 30 000-49 999 | 2 | 3 | 6 | - | 2 | 2 | 83 | 84 | 265 | - | - | 92 |
| 50 000-99 999 | 8 | 7 | 4 | 6 | 5 | 5 | 574 | 351 | 303 | 379 | 346 | 319 |
| 100 000 + | 2 | 2 | 1 | 3 | 2 | 2 | 347 | 540 | 313 | 349 | 324 | 226 |

¹ Including free newspapers 24timer, Urban and Metroxpress. ² Average circulation (papers per day) measured in the first half year of 2014.

Source: Danish Audit Bureau of Circulations www.statbank.dk/dagblad

| Table 163 | Table 163 The most popular films shown in cinemas | | | | | | |
|---|---|---|---|---|--|--|--|
| | 1976-2013 | | 2013 | | | | |
| Week and year when first shown | Film titles | Total number of paid admis- sions | Week Film titles and year when first shown | Total number of paid admis- sions | | | |
| | | thousands | | thousands | | | |
| 1 04-1998 | Titanic | 1 428 | 1 40-2013 Kvinden I buret ¹ | 691 | | | |
| 2 51-2001 | The Lord of the Rings: The Fellowship of the Ring | 1 332 | 2 02-2013 Jagten ¹ | 640 | | | |
| 3 40-1976 | Olsen banden ser rødt ¹ | 1 201 | 3 50-2013 The Hobbit: The Desolation of Smaug | 462 | | | |
| 4 51-2003 | The Lord of the Rings: The Return of the King | 1 168 | 4 05-2013 Alle for to ¹ | 382 | | | |
| 5 51-2009 | Avatar | 1 159 | 5 05-2013 Min søsters børn I Afrika ¹ | 374 | | | |
| 6 51-2002 | The Lord of the Rings: The Two Towers | 1 123 | 6 47-2013 The Hunger Games: Catching Fire | 321 | | | |
| 7 11-1976 | One Flew over the Cuckoo's Nest | 1 120 | 7 35-2013 Spies & Glistrup ¹ | 314 | | | |
| 8 39-1977 | Olsen banden deruda'1 | 1 045 | 8 47-2012 Intouchables | 288 | | | |
| | E.T. – The Extra Terrestrial | 1 019 | 9 17-2013 Iron Man 3 | 273 | | | |
| 10 46-1994 | The Lion King | 1 009 | 10 52-2013 Frozen | 272 | | | |

¹ Danish films. www.dst.dk/bio

| Table 164 | Films by nationality. 2013 | | |
|--------------------------------|----------------------------|-----------------|-------------------------|
| | Number of films shown | Paid admissions | Admission takings total |
| | | thousands | DKK thousands |
| Films shown in cinemas. total | 500 | 12 866 | 820 070 |
| Danish | 70 | 3 884 | 224 449 |
| Foreign, total | 430 | 8 981 | 595 621 |
| Of which: European | 172 | 1 634 | 91 823 |
| American | 214 | 7 091 | 485 577 |
| Other | 44 | 256 | 18 221 |
| Films shown in cinemas in 2012 | 541 | 13 591 | 842 725 |

¹ Danish films. www.statbank.dk/bio2

| Table 167 | Books | s translated. | 2013 | | | | |
|---------------------|---------------|---------------|----------------------|--------------------|--------|-----------------|------------------------|
| | Originalsprog | | | | | | Danish |
| | Swedish | Norwegian | English/ American | German | French | Other languages | translations, total |
| | | | nun | nber of releases — | | | |
| Translations, total | 421 | 245 | 1 930 | 268 | 236 | 373 | 3 473 |
| Fiction | 342 | 179 | 1 301 | 166 | 161 | 314 | 2 463 |
| Non-fiction | 79 | 66 | 629 | 102 | 75 | 59 | 1 010 |

www.statbank.dk/bog03

| Table 168 | Books publis | shed | | | |
|---------------------------------------|--------------|--------------|----------------|--------------|----------------|
| | | 2012 | | 2013 | |
| | | All editions | First editions | All editions | First editions |
| | | | number of r | eleases- | |
| Fiction, total | | 5 578 | 4 516 | 5 790 | 5 036 |
| Novels and short stories for adults | 3 | 2 726 | 2 095 | 2 738 | 2 261 |
| Plays for adults | | 48 | 47 | 56 | 53 |
| Poetry for adults | | 265 | 248 | 311 | 301 |
| Humour, comics, etc. for adults | | 120 | 93 | 113 | 85 |
| Novels and short stories for children | en | 2 264 | 1 912 | 2 435 | 2 216 |
| Plays for children | | 13 | 13 | 13 | 13 |
| Poetry for children | | 59 | 48 | 44 | 38 |
| Humour, comics, etc. for children | | 83 | 60 | 80 | 69 |
| Non-fiction, total | | 12 403 | 9 690 | 11 962 | 9 113 |
| General, museums and the press | | 97 | 94 | 86 | 82 |
| Miscellaneous scripts | | 150 | 82 | 195 | 52 |
| Philosophy, psychology and resea | arch | 476 | 390 | 528 | 444 |
| Religion | | 306 | 264 | 289 | 264 |
| Social sciences | | 2 293 | 1 536 | 2 273 | 1 427 |
| Education | | 592 | 515 | 581 | 521 |
| Folk tradition, anthropology and et | thnography | 68 | 60 | 78 | 71 |
| Geography,travel, topography | 0 1 7 | 469 | 342 | 471 | 342 |
| Mathematics and arithmetic | | 145 | 82 | 223 | 79 |
| Natural sciences | | 668 | 549 | 541 | 389 |
| Medicine and health sciences | | 1 455 | 1 248 | 1 312 | 1 087 |
| Technique, manufacturing industry | v and craft | 1 288 | 944 | 1 169 | 849 |
| Agriculture, forestry, gardening and | - | 380 | 267 | 469 | 306 |
| Home and household | | 488 | 415 | 560 | 482 |
| Commerce, traffic, shipping | | 209 | 174 | 188 | 151 |
| Arts | | 662 | 623 | 593 | 556 |
| Theatre, movies, radio, television a | and music | 144 | 124 | 134 | 106 |
| Entertainment, games, sports | and madio | 551 | 502 | 485 | 426 |
| Literature theory and literature hist | tory | 98 | 90 | 87 | 79 |
| Linguistics | tor y | 228 | 155 | 293 | 177 |
| History | | 382 | 331 | 370 | 308 |
| Personal history | | 1 254 | 903 | 1 037 | 915 |

www.statbank.dk/bog02

| Table 169 | Hours of radio broadcasting | ng, DR | | |
|-------------------------------|-----------------------------|---------|--------|---------|
| | 2013 | | 2014 | |
| | Analog | Digital | Analog | Digital |
| | | hours — | | |
| Type of programme | 44 366 | 78 840 | 44 077 | 76 632 |
| News service | 4 024 | 12 409 | 3 886 | 12 354 |
| Current affairs | 21 452 | 4 775 | 21 001 | 4 812 |
| Information and culture | 1 305 | 20 982 | 1 237 | 12 699 |
| Drama/Fiction | 52 | 112 | 52 | 111 |
| Music | 13 146 | 35 687 | 13 928 | 43 385 |
| Entertainment | 2 469 | 4 587 | 1 886 | 2 992 |
| Sports | 1 201 | 0 | 1 370 | - |
| Education | - | - | - | 1 |
| Choir- and orchestra activity | 50 | 50 | 50 | 43 |
| Presentation and Service | 667 | 238 | 665 | 235 |

Source: DR (Danish Broadcasting Corporation)

| Table 170 Ho | urs of television broadc | asting, DR and TV2 | 2 | |
|---|----------------------------|--------------------|--------|--------|
| | DR (Danish Broadcasting Co | rporation) | TV2 | |
| | 2012 | 2013 | 2012 | 2013 |
| _ | | hours — | | |
| Television hours of broadcasting, total | 37 921 | 40 347 | 10 353 | 10 608 |
| National TV, total | 37 921 | 40 347 | 7 336 | 7 307 |
| News service | 9 556 | 5 058 | 730 | 981 |
| Current affairs | 1 694 | 2 375 | 795 | 552 |
| Information and culture | 9 974 | 12 302 | 1 296 | 2 056 |
| Education | 656 | 358 | - | - |
| Music | 788 | 718 | 112 | 19 |
| Entertainment | 743 | 1 388 | 514 | 520 |
| Danish drama | 1 271 | 2 224 | 281 | 248 |
| Foreign drama | 11 272 | 14 217 | 2 642 | 2 058 |
| Sports | 1 119 | 693 | 801 | 603 |
| Programme introduction & service | 848 | 1 014 | 165 | 270 |
| Regional TV, total | • | • | 1 569 | 1 846 |
| Advertising | • | • | 1 448 | 1 455 |
| By kind of production ¹ | | | | |
| Own productions | 4 983 | 5 196 | 1 680 | 1 481 |
| Other productions | 3 379 | 4 511 | 2 508 | 2 242 |
| Repeat broad casts | 29 382 | 30 640 | 3 148 | 3 584 |

¹ For TV2 excl. regional TV and advertising.

Source: DR (Danish Broadcasting Corporation) and TV2

www.statbank.dk/for4213

| Table 171 Hous | sehold access to T\ | /-channels | | |
|--|----------------------|--|----------------------|--|
| | 201 | 12 | 201 | 13 |
| | Number of households | Number of households with television- sets | Number of households | Number of households with television- sets |
| | thousands | per cent | thousands | per cent |
| Total number of households 1st of Jan. | 2 594 | • | 2 608 | • |
| Of which households with television sets | 2 494 | 100 | 2 487 | 100 |
| DR 1 | 2 478 | 99 | 2 460 | 99 |
| DR 2 | 2 453 | 98 | 2 444 | 98 |
| DR Update | 1 895 | 76 | | |
| DR K | 2 224 | 89 | 2 285 | 92 |
| DR HD | 1 754 | 70 | | |
| DR Ramasjang | 2 223 | 89 | 2 231 | 90 |
| TV2 | 2 357 | 95 | 2 353 | 95 |
| TV2 ZULU | 1 773 | 71 | 1 717 | 69 |
| TV2 Charlie | 1 790 | 72 | 1 803 | 73 |
| TV 2 Film | 1 031 | 41 | 983 | 40 |
| TV2 Film HD | 548 | 22 | 619 | 25 |
| TV 2 News | 1 722 | 69 | 1 720 | 69 |
| TV3 | 1 671 | 67 | 1 783 | 72 |
| TV3+ | 1 453 | 58 | 1 407 | 57 |
| TV3+ HD | 771 | 31 | 900 | 36 |
| TV3 Puls | 1 102 | 44 | 1 154 | 46 |
| Kanal 4 | 1 677 | 67 | 1 703 | 69 |
| Kanal 5 | 1 795 | 72 | 1 808 | 73 |
| Kanal 5 HD | 807 | 32 | 1 061 | 43 |
| 6'eren | 1 454 | 58 | 1 458 | 59 |
| 6'eren HD | 713 | 29 | 914 | 37 |
| Canal 9 | 1 011 | 41 | 1 034 | 42 |
| 7'eren (before Voice TV) | 887 | 36 | 826 | 33 |
| Discovery Channel | 1 296 | 52 | 1 289 | 52 |
| Discovery World | 556 | 22 | 356 | 14 |
| Discovery Science | 317 | 13 | 270 | 11 |
| Animal Planet | 1 256 | 50 | 1 227 | 49 |
| Cartoon Networks | 1 052 | 42 | 1 049 | 42 |
| Boomerang | 572 | 23 | 631 | 25 |
| MTV | 1 170 | 47 | 1 126 | 45 |
| Nickelodeon | 909 | 36 | 908 | 37 |
| VH-1 | 893 | 36 | 899 | 36 |
| TCM | 567 | 35 | 818 | 33 |
| Disney Channel | 1 125 | 45 | 1 083 | 44 |
| Disney XD | 812 | 33 | 814 | 33 |
| Eurosport | 1 212 | 49 | 1 103 | 44 |
| Eurosport 2 | 718 | 29 | 845 | 34 |

Source: TNS Gallup A/S, Annual Survey

www.statbank.dk/dis135

| Table 172 | Viewing time by channel and type of program. 2013 | | | | | | |
|----------------------------|---|--|---|-------|------------------------|--|--|
| | News, Current Affairs and Debate | Education, Information and Culture | Music, Entertainment, Drama and Fiction | Sport | Regional Television | | |
| | | | per cent — | | | | |
| Total Program viewing time | 22 | 21 | 46 | 9 | 2 | | |
| DR1 | 29 | 23 | 43 | 5 | | | |
| DR2 | 44 | 30 | 26 | 0 | | | |
| DR3 | 4 | 25 | 62 | 9 | | | |
| DR Update | 100 | 0 | 0 | 0 | | | |
| DR K | 2 | 58 | 40 | 0 | | | |
| DR Ramasjang | 1 | 24 | 76 | 0 | | | |
| TV 2 | 27 | 20 | 31 | 12 | 9 | | |
| TV 2 Zulu | 0 | 2 | 96 | 3 | | | |
| TV 2 Charlie | 0 | 0 | 99 | 0 | | | |
| TV 2 Film | 0 | 0 | 100 | 0 | | | |
| TV 2 News | 94 | 5 | 0 | 1 | | | |
| TV3 | 0 | 40 | 60 | 0 | | | |
| TV3+ | 0 | 11 | 46 | 43 | | | |
| TV3 PULS | 0 | 75 | 25 | 0 | | | |
| Kanal 4 | 7 | 38 | 54 | 0 | | | |
| Kanal 5 | 8 | 2 | 89 | 1 | | | |
| 6'eren | 0 | 14 | 52 | 33 | | | |

Source: TNS Gallup and TV-meter Annual Report www.statistikbanken.dk/for4213 and for4214

| Table 173 | The Danish Broadcasting Corporation and TV2, revenue and expenditure | | | | | |
|------------------------------------|--|---------------------------|---------------------------|-------|--|--|
| | Danish Broadcasting Corpo | TV2 | | | | |
| | 2012 | 2013 | 2012 | 2013 | | |
| | | thousands — | | | | |
| Number of household | 2 418 | 2 378 | 2 418 | 2 378 | | |
| Radio and TV licenses ¹ | 2 521 ² | 2 477 ³ | 2 521 ² | 2 477 | | |
| Of which: Medielicens | 2 369 | 2 378 | • | • | | |
| Licences for radio only | 49 | 0 | • | • | | |
| Companies witch pay licenses | 103 | 99 | • | • | | |
| | DKK mio | | | | | |
| Annual accounts | | | | | | |
| Revenue, total | 3 960 | 4 181 | 2 455 | 2 450 | | |
| Of which: Licenses | 3 570 | 3 710 | - | - | | |
| Commercial, sponsors | 3 | 0 | 1 359 | 1 269 | | |
| Other | 387 | 471 | 1 096 | 1 181 | | |
| Total costs | 3 431 | 3 544 | 2 165 | 2 168 | | |

¹ DR- licenses and Programme service collects the total licenses fees for DR, TV2, local radio- and TV and others. ² 25.12.2012. ³ 25.12.2013.

Source: DR and TV2

| Table 174 | Music sales | | | |
|---|--|---|--|---|
| | Sales | | Turnover | |
| | 2013 | 2014 | 2013 | 2014 |
| | number - | | DKK thousand - | |
| Total ¹ CD-albums LP/ MC DVD-audio DVD-Audio sets CD-sets ² CD/sacd CD-maxi/ Cd-single CD-Child Digital albums Digital Track Digital other ³ Club sales Ringtunes single | 1 366 686 383 2 222 995 171 329 9 392 0 277 421 0 0 33 611 1 166 490 300 748 866 1 061 869 088 2 702 57 360 | 3 282 996 289 1 546 151 80 091 0 0 0 0 0 4 885 302 6 031 609 3 270 257 415 0 43 716 | 429 380 116 946 5 949 645 0 21 794 0 3 040 34 677 66 806 174 061 111 314 | 436 948 105 350 7 608 -418 0 -1 290 0 0 26 045 31 576 265 982 0 306 |
| Musikvideo Mobil other Other | 55 213 71 916 0 | 19 954 132 051 0 | 4 603 434 0 | 1 414 375 0 |

Note: The members of IFPI Denmark are Danish and foreign record companies. The turnover of these record companies account for more than 95 per cent of the total sale in Denmark.

Source: IFPI Denmark www.ifpi.dk

| Table 175 | Performing | art. 2013/ | 2014 | | | | |
|--|---------------------|------------|----------------|-------------|--------------------|-------|-----------------|
| | Number | | Number of perf | ormances | | Au | dience |
| | of — productions | Total | Of which | New perform | nances | Total | Paid admissions |
| | | | Danish — | Total | Of which Danish | | |
| _ | | | number — | | | tho | usands — |
| State-subsidized theatres, total | 11 405 | 587 | 462 | 366 | 256 | 2 034 | |
| The Royal Theatre, total | 533 | 40 | 10 | 26 | 16 | 342 | 305 |
| Plays | 283 | 14 | 4 | 10 | 8 | 92 | 80 |
| Operas | 131 | 12 | - | 7 | 1 | 138 | 124 |
| Ballets and dance | 119 | 14 | 6 | 9 | 7 | 112 | 101 |
| The regional theatres, total Theatre cooperation of greater | 1 669 | 60 | 35 | 60 | 23 | 506 | 458 |
| Copenhagen theatre | 745 | 27 | 20 | 27 | 10 | 254 | 223 |
| Regional theatres outside Copenhagen | 924 | 33 | 15 | 33 | 13 | 252 | 235 |
| Other state-subsidized theatres, total folketeatret.dk/turne andThe Danish | 9 203 | 487 | 417 | 280 | 217 | 1 187 | |
| National Opera | 354 | 13 | 8 | 12 | 6 | 113 | |
| Local city-theatres | 2 683 | 89 | 74 | 68 | 48 | 290 | |
| Local theatres | 2 995 | 171 | 148 | 85 | 66 | 404 | |
| Theatres sub. by the Danish Arts Council | 3 171 | 214 | 187 | 115 | 97 | 381 | |
| Non subsidized theatres, total | 3 844 | 264 | | | | 804 | |
| Ballet and dance | 674 | 43 | | | | 118 | |
| Performance | 75 | 11 | | | | 5 | |
| Opera | 9 | 4 | | | | 2 | |
| Operetta and musical | 108 | 4 | | | | 61 | |
| Plays | 1 480 | 103 | | | | 200 | |
| Revue and cabaret | 436 | 16 | | | | 277 | |
| Musicdrama | 89 | 10 | | | | 18 | |
| Newcircus | 58 | 6 | | | | 11 | |
| Animation/Puppet theatre | 505 | 41 | | | | 28 | |
| Other | 410 | 26 | | | | 85 | |

Note: Theatres' activities are excluding guest performances. The statistics concerns the season, runing from 1st July to 30th June.

www.statbank.dk/teat1, teat2, teat3 and teat8

¹ Incl. Greenland and The Faeroe Islands. ² Double-albums and similar products containing more than one phonogram in one product. ² The majority is accounted by subscription based sales.

Culture and National Church

Table 176 Sports federations and youth and outdoor activities organizations

2013

| | thousands members |
|--|---|
| Youth organizations, total¹ The Danish Scout Association Voluntary Christian Boys' and Girls' Association, FDF The Green Girl Guides in Denmark YMCA Scouts in Denmark Danish Baptists' Scout Organisation DUI - LEG og VIRKE Children's Organisation | 83 28 21 4 25 1 |
| Sports Federations ² The Danish Sports Federations Badminton Football (DBU) Golf Gymnastics Handball Riding Sailing Swimming Tennis Other federations | 1 935 90 330 156 167 110 70 52 171 59 730 |
| The Danish Gymnastics and Athletics Federations Badminton The Danish Rifle Federation Football Gymnastics Handball Swimming Tennis Other federations Sports for children Exercise and leisure Continuation schools, etc. | 1 527 124 55 255 305 101 188 50 389 13 21 |
| The Danish Firms' Sports Federations Badminton Football Handball Bowling Fitness centre Keep-fit exercises Jogging Other sports | 390 16 25 3 16 55 29 43 203 |
| Other outdoor activities organizations The Danish Camping Association The Danish Cyclist Federation The Danish Society for the Conservation of Nature The Danish Hunting Federation The Danish Garden Society The Danish Hikling Association The Danish Ornithological Society | 104 17 125 96 33 7 |

¹ Includes members of the uniformed groups under the association for children's and youth organizations.

Source: The organizations www.statbank.dk/medlem

 $^{^2}$ Includes active members, the other organizations include associate members too. If a person takes part in more than one sport, the person will usually be counted more than once.

| Table 177 | Attendance | Attendance at selected sporting events | | | | | | |
|---|------------|--|-------------------------------|------------|---------|-------------------------------|------------------------------|--|
| | Sea | son 2011/2012 | | Sea | | Per cent changes in the | | |
| | Attendance | Matches | Average attendances per match | Attendance | Matches | Average attendances per match | number of avr. attendance | |
| Football | | | | | | | | |
| Football – International (in Denmark) | 135 824 | 6 | 22 637 | 76 610 | 5 | 15 322 | -32.3 | |
| Superleague – men | 1 406 462 | 198 | 7 103 | 1 335 282 | 198 | 6 744 | -5.1 | |
| 1st Division – men | 301 343 | 182 | 1 656 | 229 769 | 184 | 1 249 | -24.6 | |
| 2nd Division – men | 165 976 | 480 | 346 | 184 310 | 480 | 384 | 11.0 | |
| Handball | | | | | | | | |
| Handball league – men | 462 330 | 364 | 1 270 | 383 121 | 420 | 912 | -28.2 | |
| 1st Division – men | 84 815 | 364 | 233 | 99 185 | 416 | 238 | 2.1 | |
| Handball league – women | 158 845 | 220 | 722 | 150 131 | 274 | 548 | -24.1 | |
| 1st Division – women | 37 062 | 364 | 102 | 58 325 | 416 | 140 | 37.3 | |
| Ice hockey | | | | | | | | |
| Al-Bank league – men | 234 159 | 180 | 1 301 | 271 234 | 180 | 1 507 | 15.8 | |
| Play-offs and final games - men | 90 546 | 38 | 2 383 | 105 152 | 42 | 2 504 | 5.1 | |
| Season, total ¹ – men | 324 705 | 218 | 1 489 | 376 386 | 222 | 1 695 | 13.8 | |
| Badminton ² | | | | | | | | |
| Denmark Open (Aarhus) | 9 700 | | | 10 351 | | | | |
| Copenhagen Masters (Cph.) | 4 973 | | | 3 905 | | | | |
| DM (Aalborg) | 3 100 | | | 2 652 | | | | |
| Hold-finalen (Guldmatchen - Cph.) Basketball | 2 179 | | | 2 174 | | | | |
| Basketball league – men | 95 904 | 167 | 574 | 90 674 | 168 | 540 | -5.9 | |

¹ Cup ties are excluded. ² Only larger tournaments, includes badminton for both men and women.

Source: Danish Football Association, Danish Handball Association, Danish Ice Hockey Union, Danish Badminton Federation, Danish Basketball Federation www.statbank.dk/sport1

| Table 178 | Advertising expenditure | | | |
|---|-------------------------|----------|----------|----------|
| | 2012 | | 2013 | |
| | DKK mio. | per cent | DKK mio. | per cent |
| Advertising expenditure, total | 24 432 | 100.0 | 23 467 | 100.0 |
| Press advertising turnover, total | 5 016 | 20.5 | 4 609 | 19.6 |
| Daily papers | 1 699 | 7.0 | 1 509 | 6.4 |
| Magazines | 321 | 1.3 | 323 | 1.4 |
| Professional journals, etc. | 623 | 2.5 | 562 | 2.4 |
| Local papers | 1 960 | 8.0 | 1 878 | 8.0 |
| Other | 413 | 1.7 | 337 | 1.4 |
| Other advertising activities, total | 19 416 | 79.5 | 18 858 | 80.4 |
| Radio | 278 | 1.1 | 288 | 1.2 |
| TV | 2 350 | 9.6 | 2 211 | 9.4 |
| Cinemas | 67 | 0.3 | 80 | 0.3 |
| Printed matter | 5 073 | 20.8 | 4 383 | 18.7 |
| Sports sponsorship | 1 145 | 4.7 | 1 135 | 4.8 |
| Outdoor advertising | 452 | 1.8 | 409 | 1.7 |
| Internet | 4 543 | 18.6 | 4 924 | 21.0 |
| Commercial articles | 654 | 2.7 | 657 | 2.8 |
| Costs for administration and production | 4 854 | 19.9 | 4 771 | 20.3 |

Note: Advertising expenditure is calculated at factor prices, i.e. the price the purchaser of an advertisement pays, excluding taxes.

Source: The advertising expenditure survey in Denmark 2013, Danish Audit Bureau of Circulation

www.do.dk

91.0

94.2

88.9

87.3

83.8

73.2

86.5

| Table 179 Activity rates by educati | on institution. 2013 | | | | | |
|--|----------------------------|--------|------|--|--|--|
| | graduation years 2003-2012 | | | | | |
| | All sexes | Female | Male | | | |
| _ | per cent — | | | | | |
| All education institutions | 90.8 | 89.1 | 93.0 | | | |
| The Aarhus School of Architecture | 92.1 | 91.0 | 93.8 | | | |
| The Royal Danish Academy of Fine Arts, School of Architecture | 90.5 | 88.4 | 93.1 | | | |
| The Royal Danish Academy of Fine Arts, School of Design | 90.6 | 88.9 | 94.4 | | | |
| The Royal Danish Academy of Fine Arts, School of arts and craffs | 85.1 | 84.3 | 88.9 | | | |
| The Royal Danish Academy of Fine Arts, School of Conservation | 95.9 | 96.2 | 94.7 | | | |
| Kolding School of Design | 89.6 | 88.9 | 91.4 | | | |
| The Royal Danish Academy of Music | 92.0 | 92.0 | 92.0 | | | |
| Rhythmic Music Conservatory | 90.3 | 90.9 | 90.1 | | | |

93.9

95.3

91.9

90.0

91.8

79.3

86.9

www.statbank.dk/kubesk2

96.2

96.3

94.7 93.2

100.0

85.6

87.1

| Table 180 | Public Fund | Public Funding for Cultural Purposes. 2014 | | | | | |
|---|-------------------------------|--|------------------------------------|----------------------------------|---------------------------|-----------------------------------|---------------------------------|
| | Sports and Recreation | Cultural and Natural Heritage | Media, Library F and Literature | Performing Arts and Music | Visual Arts and Design | Other Cultural Activities | Total |
| | | | | — mio. DKK —— | | | |
| Total public funding | 4 479 | 1 952 | 9 129 | 3 051 | 565 | 3 952 | 23 128 |
| Municipalities | 3 560 | 644 | 2 868 | 996 | - | 1 967 | 10 035 |
| Total state funding National Budget – Ministry of Culture National Budget – Other Ministries Lotto Funds License Fee - Public Service | 919 0.4 - 919 | 1 308 1 294 - 14 | 6 262 1 715 93 36 | 2 054 1 964 - 91 | 565 138 414 13 | 1 985 1 380 1 604 | 13 093 6 491 508 1 677 |
| Broadcasting | - | - | 4 418 | - | - | - | 4 418 |

www.statbank.dk/bevil02

| Table 181 | The Danish A | The Danish Arts Foundation. 2013 | | | | | | |
|----------------------------|------------------------|----------------------------------|-------------------------|-----------|--------------|---------|--|--|
| | 3-year scholarships | Lump sum grants | Competitions and prizes | Purchases | Other grants | Total | | |
| | DKK thousands | | | | | | | |
| Total | 19 665 | 49 242 | 1 805 | 4 796 | 25 623 | 101 131 | | |
| Visual arts | 7 695 | 10 561 | 450 | 3 234 | 15 740 | 37 680 | | |
| Literature | 4 275 | 11 468 | 450 | 460 | - | 16 653 | | |
| Contemporary music | 1 710 | 4 709 | 200 | - | 550 | 7 169 | | |
| Classical music | 1 710 | 1 900 | 150 | - | 2 429 | 6 189 | | |
| Common music | - | 1 832 | 50 | - | 948 | 2 830 | | |
| Applied arts and designing | 4 275 | 7 107 | - | 1 102 | 651 | 13 134 | | |
| Architecture | - | 3 869 | - | - | 5 315 | 9 184 | | |
| Film and theatre | - | 7 796 | 505 | - | -10 | 8 292 | | |

Source: Annual report of the Danish Arts Foundation

The Royal Academy of Music, Aarhus/Aalborg

The Danish National School of Performing Arts The School of Acting at the Theatre of Aarhus

The Royal Danish Academy of Fine Arts Schools

The National Film School of Denmark

The Academy of Music and Dramatic Arts, Southern Denmark – music The Academy of Music and Dramatic Arts, Southern Denmark – drama

| Table 182 | National Church divisions. 2015 | | | | | | |
|-------------------------|---------------------------------|------------------|-----------|----------|--|--|--|
| 1 January | | Church divisions | | | | | |
| | Churches | Vicars | Deaneries | Parishes | | | |
| All Denmark | 2 337 | 2 076 | 104 | 2 174 | | | |
| København Diocese | 115 | 210 | 9 | 94 | | | |
| Helsingør Diocese | 165 | 287 | 13 | 147 | | | |
| Roskilde Diocese | 337 | 276 | 13 | 316 | | | |
| Lolland-Falster Diocese | 109 | 60 | 4 | 104 | | | |
| Fyn Diocese | 243 | 182 | 11 | 232 | | | |
| Haderslev Diocese | 185 | 192 | 7 | 173 | | | |
| Ribe Diocese | 211 | 159 | 8 | 203 | | | |
| Aarhus Diocese | 358 | 311 | 14 | 328 | | | |
| Viborg Diocese | 287 | 178 | 11 | 276 | | | |
| Aalborg Diocese | 327 | 221 | 14 | 301 | | | |

Source: Ministry of Ecclesiastical Affairs

| Table 183 | Religious ceremonies at the National Church. 2014 | | | | | | |
|-------------------------|---|---|--|--|--|--|--|
| | Baptisms as per cent of children born in 2014 | Confirmations in 2014 as per cent of 14-15 year-olds 1 January 2015 | Church funerals as per cent of all deaths 2014 | | | | |
| | | per cent — | | | | | |
| All Denmark | 70.8 | 69.8 | 85.2 | | | | |
| Copenhagen Diocese | 43.2 | 40.6 | 69.6 | | | | |
| Helsingør Diocese | 64.7 | 59.7 | 78.3 | | | | |
| Roskilde Diocese | 85.5 | 71.1 | 84.0 | | | | |
| Lolland-Falster Diocese | 87.7 | 81.1 | 81.6 | | | | |
| Fyn Diocese | 76.6 | 74.3 | 88.4 | | | | |
| Haderslev Diocese | 79.2 | 73.5 | 91.5 | | | | |
| Ribe Diocese | 88.6 | 80.4 | 93.2 | | | | |
| Aarhus Diocese | 74.5 | 74.0 | 89.6 | | | | |
| Viborg Diocese | 87.0 | 80.1 | 92.6 | | | | |
| Aalborg Diocese | 83.0 | 84.5 | 92.6 | | | | |

Source: Ministry of Ecclesiastical Affairs www.statbank.dk/km44

| Table 184 | Members | Membership of the National Church. 2015 | | | | | | |
|-------------|---------|---|-------|------------|---|-------|---------|--------------------|
| | | National Church members as percentage of population | | | | | | National Church |
| | | All Denmark | | | Dioceses of residence | | | |
| 1 January | Men | Women | Total | Copenhagen | Helsingør, Roskilde and Lolland- Falster | Funen | Jutland | |
| | | per cent — | | | | | | thousands |
| Total | 75.7 | 79.8 | 77.8 | 59.8 | 75.5 | 81.5 | 83.1 | 4 401 |
| Age: | | | | | | | | |
| 0-4 years | 61.7 | 62.0 | 61.8 | 40.3 | 68.0 | 75.1 | 79.3 | 184 |
| 5-9 years | 72.8 | 73.0 | 72.9 | 46.0 | 71.8 | 78.9 | 82.7 | 241 |
| 10-14 years | 77.1 | 78.0 | 77.5 | 51.8 | 76.5 | 83.7 | 86.1 | 258 |
| 15-19 years | 81.1 | 82.4 | 81.7 | 68.4 | 78.5 | 87.1 | 88.0 | 288 |
| 20-29 years | 71.3 | 73.6 | 72.4 | 64.1 | 64.6 | 72.9 | 75.6 | 524 |
| 30-39 years | 68.0 | 72.9 | 70.4 | 53.9 | 72.2 | 79.5 | 80.4 | 478 |
| 40-49 years | 75.0 | 80.3 | 77.6 | 59.7 | 77.6 | 83.8 | 84.5 | 624 |
| 50-59 years | 77.3 | 83.0 | 80.1 | 62.9 | 76.1 | 81.7 | 83.2 | 602 |
| 60-69 years | 80.7 | 85.8 | 83.3 | 67.6 | 81.7 | 86.1 | 87.7 | 574 |
| 70-79 years | 85.9 | 90.6 | 88.4 | 69.8 | 79.2 | 84.4 | 85.6 | 406 |
| 80 years + | 90.6 | 93.3 | 92.3 | 77.1 | 79.3 | 82.8 | 83.1 | 221 |

www.statbank.dk/km55