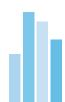
The detailed Integrated Government Accounts (DIOR) database

Jesper Feddersen





Contents

- Structure of entries and sources
 - Budgetary sources
 - Non-budgetary sources
- The classification process
- Supplementary corrections
- Micro-macro link
- Overview of paragraphs/sections
- Output
- From DIOR to ESSPROS



Structure of entries and sources

Budgetary units

- Central government accounts
- Municipality and regional accounts
- Accounts for Social security funds
 - Unemployment funds



Structure of entries and sources

Extra budgetary units

- Central government extra budgetary units
 - Universities
 - Secondary schools
- Local government extra budgetary units
 - Tourist information agencies



Structure of entries and sources

Sources:

Supplementary sources:

Central government accounts 55.000 entries

Taxes
Accrual basis

Municipalities and regional accounts 15.000 entries

Udbetaling Danmark Social income transfers

Accounts for Social security funds 100 entries

Extra budgetary general government units ca. 4.000 poster

The DIOR database



The classification process (75000 entries)

Overview

Automated process

- Codes are applied using a matching process:
 - type of transaction (ESA/SNA classification)
 - COFOG
 - Industry
- Non matched and trivial entries are coded automatically using conversion rules from primary accounts to GFS/national accounts

Manual process

- Manual classification is applied on residual entries (around 5000 entries)
- A classification manual is used for the manual classification

Validation of data

- Logic tests
- Inspection of time series at micro level

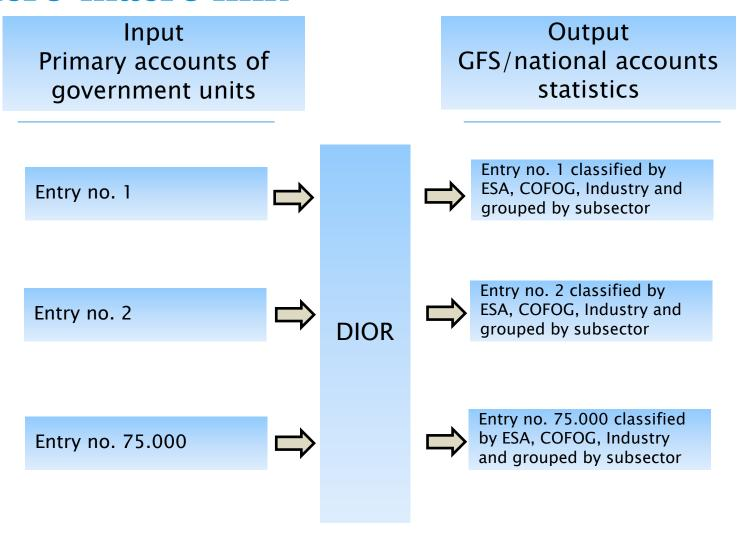


Supplementary corrections

- All calculations and adjustments are made as supplementary corrections to the original entries and not by substituting the entries
- This helps keeping track on the transition from primary data to national accounts variables and aggregate/GFS statistics



Micro-macro link





Micro-macro link

Two types of questions can be answered:

- How has a given transaction in a certain government institution been classified in GFS/national accounts and with which effect on government consumption, deficit etc.?
- 2. Where does an expenditure/revenue category in GFS have its origin in primary accounts of government units?



Overview of paragraphs/sections

§ 01-45	Central government accounts
§ 51 § 52–56	Consolidation Various national account calculations and imputations
§ 56-59 § 61 § 62	Extra budgetary units State Church calculations State Church Accounts
§ 63	Social security funds
§ 64-69	Various national account calculations and imputations
§ 70	Local government accounts (regions)
§ 71-79	Various national account calculations and imputations
§ 80	Local government accounts (municipalities)
§ 81-89	Various national account calculations and imputations

Central government	RED
Social security	YELLOW
Local government	BLUE



Output

DIOR database

Output

Government finance statistics (GFS)

Primary input to satelite accounts

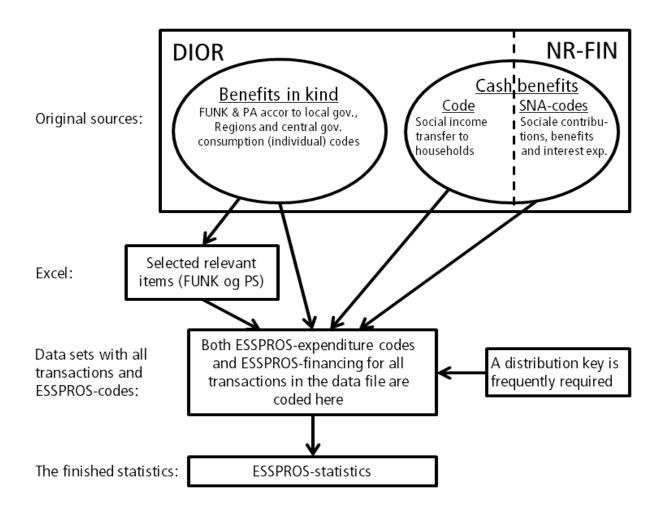
Social statistics (ESSPROS)

Environmental statistics

Health statistics



From DIOR to ESSPROS





Thank you for your attention



