
WORKFLOW TRANSLATED INTO ENGLISH BY RTAA TAMAR RAND -For original Hebrew version please consult the end of this document

The researcher turns to someone he knows in ICBS:

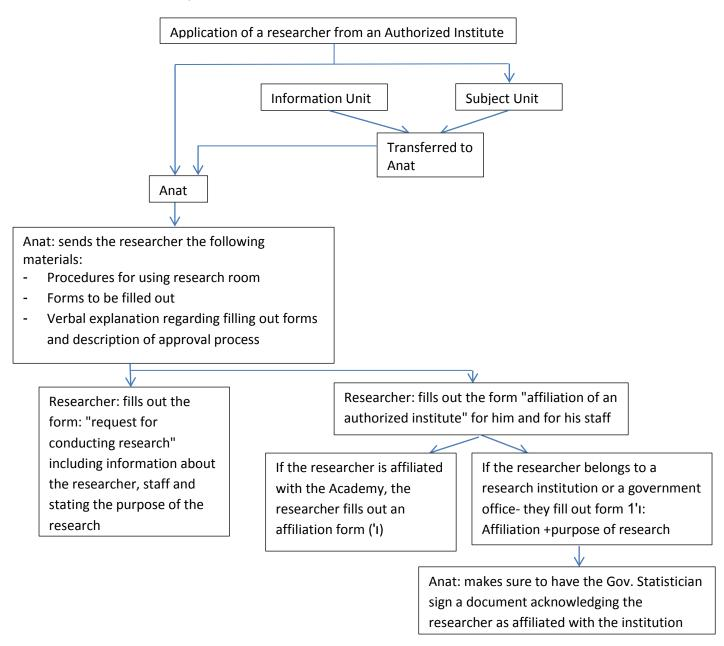
- Information unit
- Subject Unit
- International Relations and Statistical Coordination
- The researcher is transferred to Anat (from Int. Relations and Statistical Coordination)

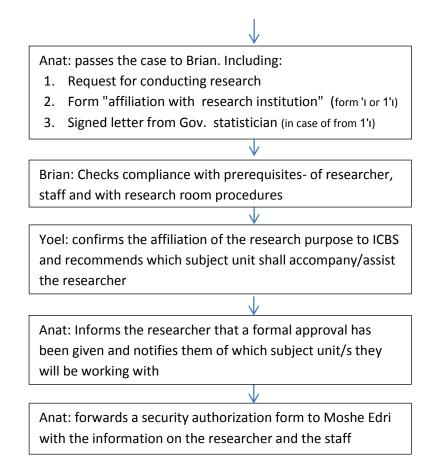


Authorization process for unrecognized institutes in order to conduct research using ICBS data:

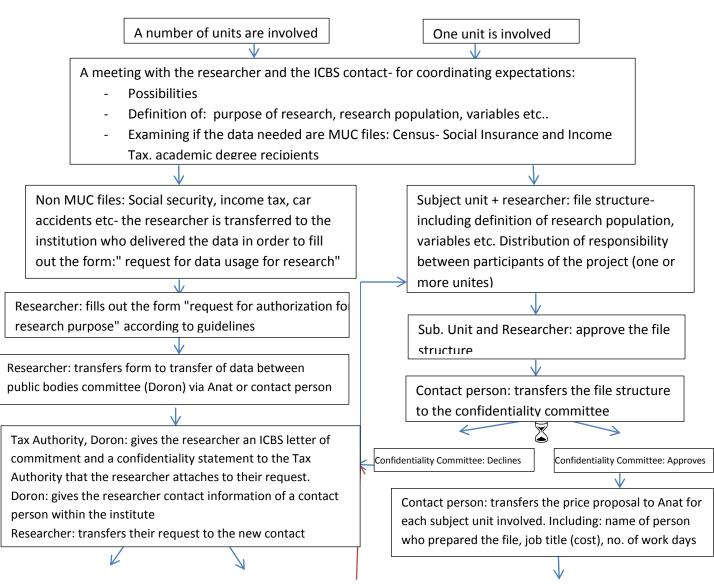


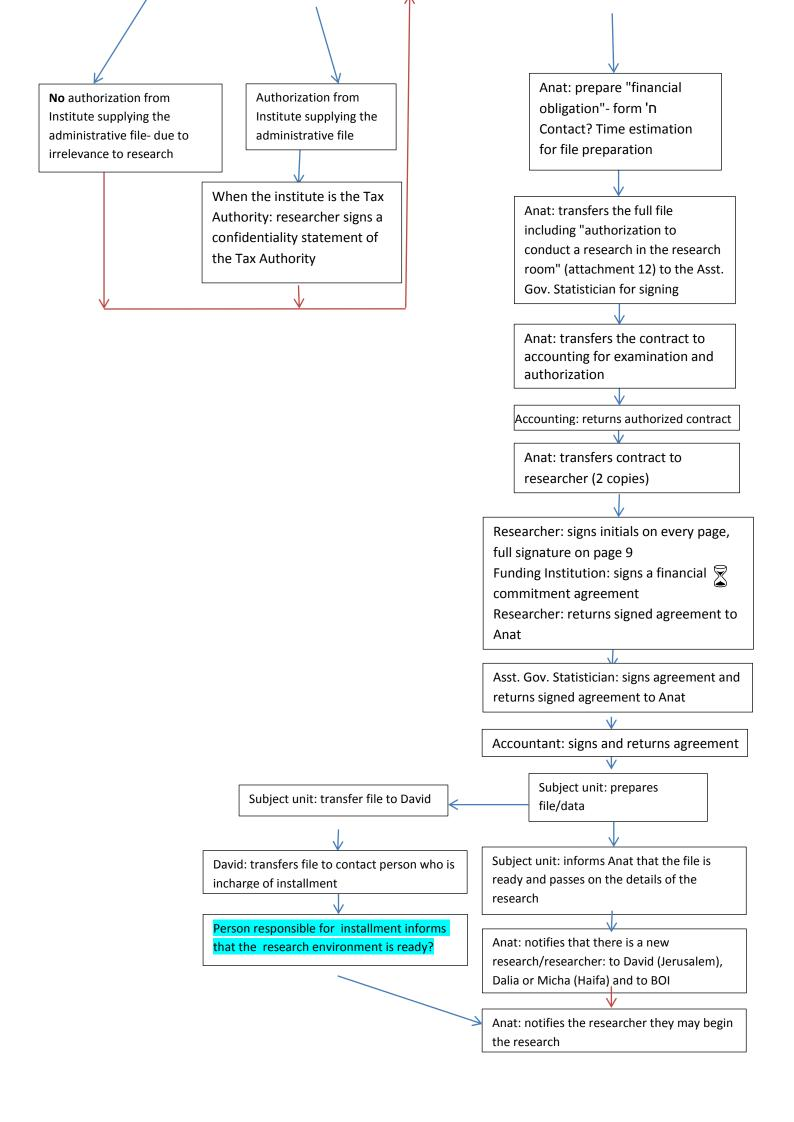
The researcher requests time slots in a research room: Jerusalem, Haifa or the Bank of Israel





In cases where there is a request for administrative files there is a **<u>technical</u>** procedure for receiving an approval to access to the files:





Conducting research in the Jerusalem research Room

Anat: coordinating primary arrival time Researcher: sends in "volunteering" form to ICBS

Researcher: arrival to research room and handing in the volunteering form to Anat either in person

Anat & Researcher: briefings on the next stages:

- Briefing on information security- with Haim Palchzinsky or Tomer
- Receiving permanent visitor card- Yakira
- Introduction to computer, work station and work procedures- David
- Introduction to the process of receiving outputs from research room- David
- Process of handling malfunctions- David
- Setting up user name and password- David

Researcher and staff arrive:

Anat: coordinates time of arrival according to availability of the computers (includes briefings with security and information security) Anat or David: notify Brian

Conducting research in the Haifa research room

David: receives files from the Subject Unit

David: Goes to Haifa in order to install the files

David or Michal: coordinate arrival of researcher and staff

David or Michal:

- Briefing on Information security
- Introduction to computer, work station and work procedures
- Introduction to the process of receiving outputs from research room
- Process of handling malfunctions
- Setting up user name and password

Michal or Dalia: Coordinate time slots for research rooms

Comments: The computers don't have any software.

There is currently SAS on al computers but it has low demand

Conducting research in the Bank of Israel research room

The research room is located in a closed and locked room with a camera. You may log on the computer using a "smart" identity card. The work is carried out using a remote access system and the files are located in ICBS.

Haim Palchzinsky/Tomer: coordination and the actual briefing on information security

 \downarrow

David: provides user name and password (check with David about the procedure of receiving outputs, dealing with malfunctions etc..)