

Eurostat's initiative in the area of global value chains and economic globalization

Maria Helena Figueira Director of Global Business Statistics Eurostat



Overview of the presentation



3. FDI



2. International trade





4. Services



1. Introduction



7. Challenges

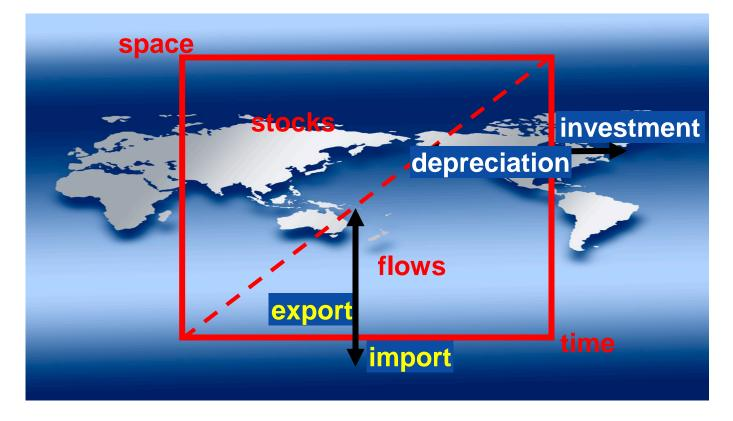


5. Services embodied in industry





The Economic System in Statistics: A "flat" projection





Brief timeline of statistics

18th century

- The word statistics has the same root as state, one of the uses of statistics was to give the ruler vital information about his state.
- The first subjects were typically demography, trade (mainly the import part), agriculture and industry.

19th century

 The first national statistical offices were established: Prussia 1805, Austria 1829, France 1833, Sweden 1858, Denmark 1850, Finland 1865.



Brief timeline of statistics

20th century

- 1947 UN statistical division
- 1948 GATT --> 1995 WTO
- 1948 OECD --> 1961 OECD
- 1953 ECSC statistics division --> 1959 Eurostat
- 1962 UN: Comtrade database
- 1970 UNCTAD: FDI data collection
- 1996 Eurostat: voluntary FATS data collection
- 2007 and 2012: Eurostat voluntary survey on International Sourcing and Global Value Chains



Box of statistics

Trade	Transport	Labour	
Energy	Business	FDI	
Regional	National	Environment	
	accounts		



Start of global trade?

- Obsidian trade 14.000 to 6.500 BC
- Grain from North Africa to Rome

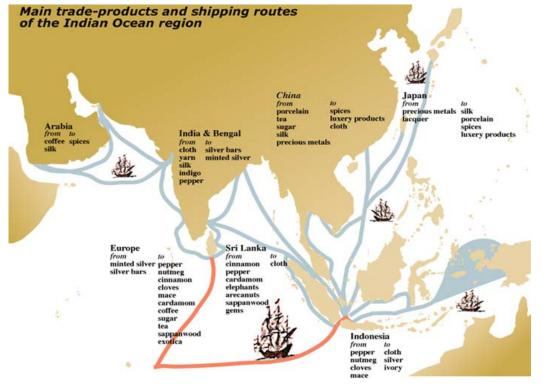


- Silk route linking China to Europe
- Phoenicians buying tin in the British Isles



First foreign direct investments?

Dutch East India Company (1602 – 1798)

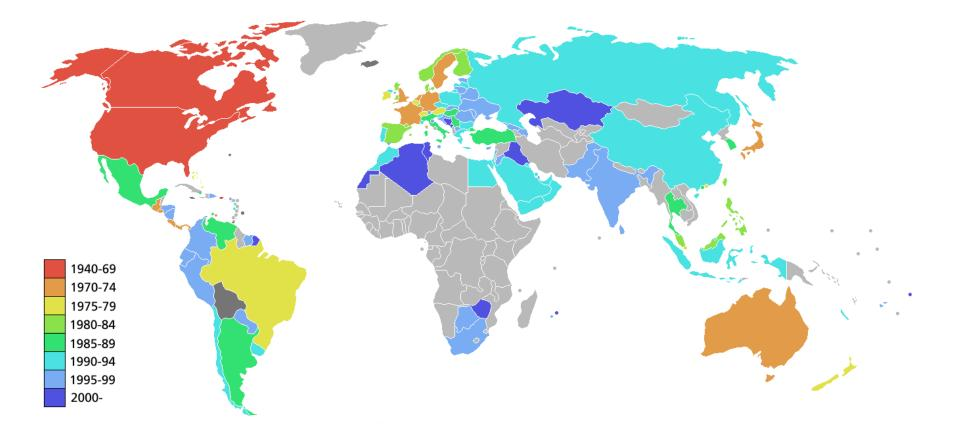


Maria Helena Figueira

Source : Wikipedia

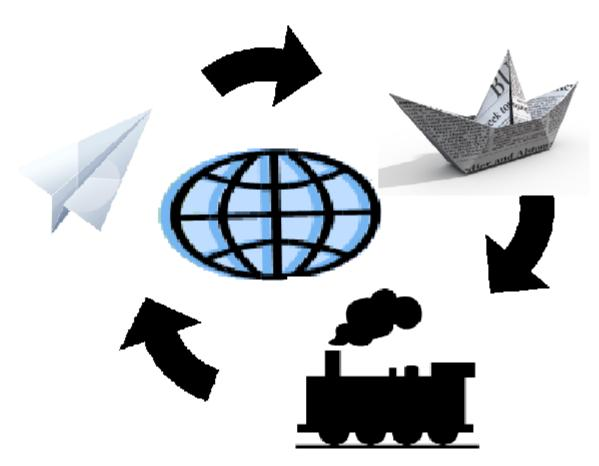


Example of a global enterprise



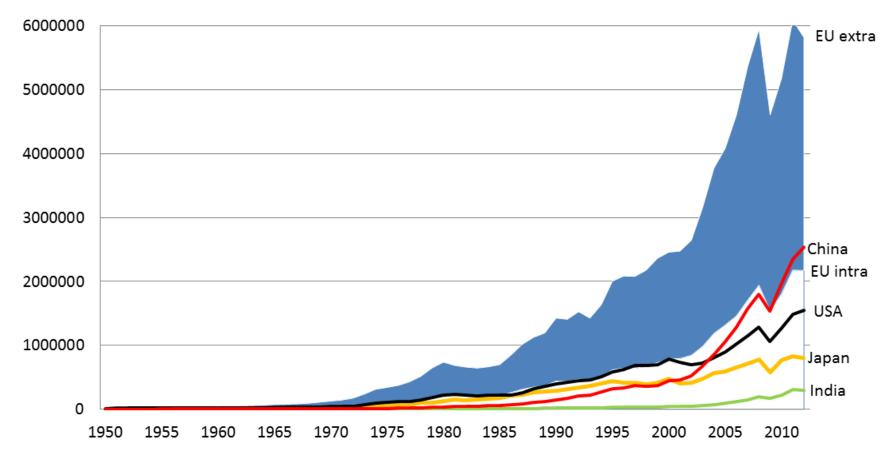


International Trade





World trade exports in goods (millions of US \$)



Maria Helena Figueira



Trade in goods main destinations

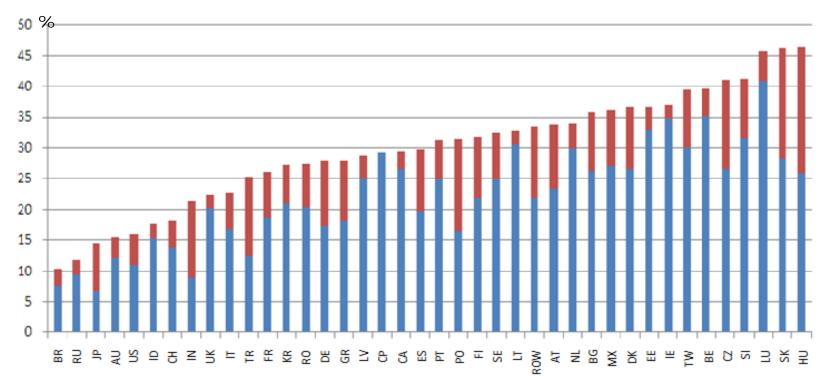
	USA			EL	EU27	
	Export	Import		Export	Import	
Canada	280,710	319,101	EU27	3,905,709	3,905,709	
EU27	269,137	375,512	USA	362,942	256,584	
Mexico	197,544	265,347	Swiss	169,376	126,973	
China	103,878	417,303	China	189,644	277,571	
Japan	66,160	132,442	Russia	150,924	406,867	
Other	563,003	756,189	Other	1,260,001	1,281,854	
World	1,480,432	2,265,894	World	6,038,597	6,255,558	
			Imports and exports of	goods in 2011 (mi	llions of dollars)	

Source : WTO International Trade Statistics 2012



Foreign content in exports of goods

1995 2007

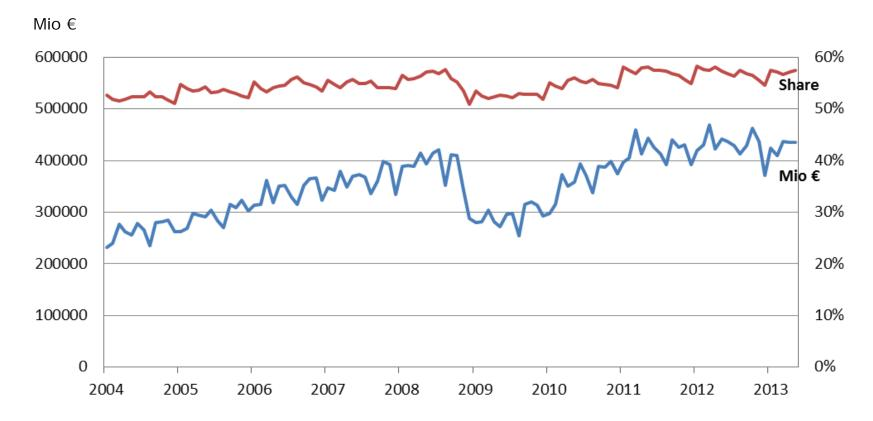


Source: WIOD database, calculations Robert Stehrer, The Vienna Institute for International Economic Studies - wiiw.

Maria Helena Figueira



EU world trade in intermediate goods

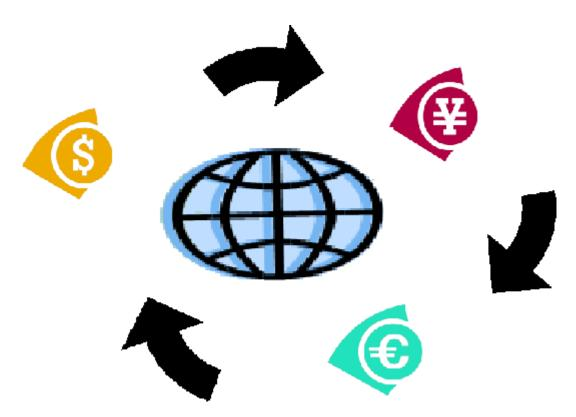


Source: Eurostat

Maria Helena Figueira



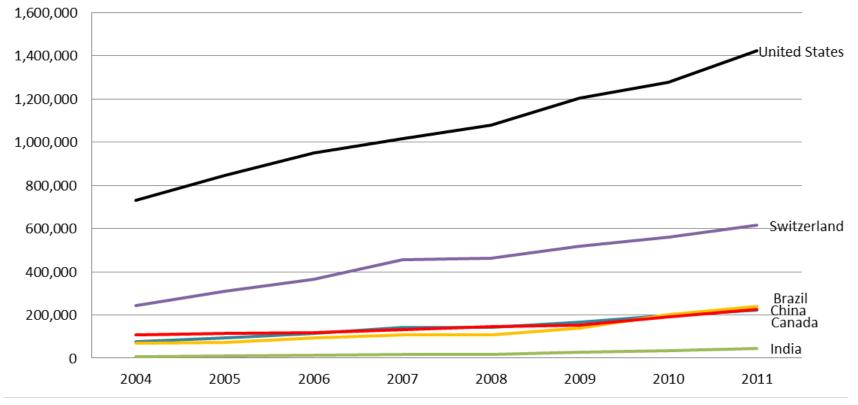
Foreign direct investment



Maria Helena Figueira



EU27 FDI stocks in main destinations

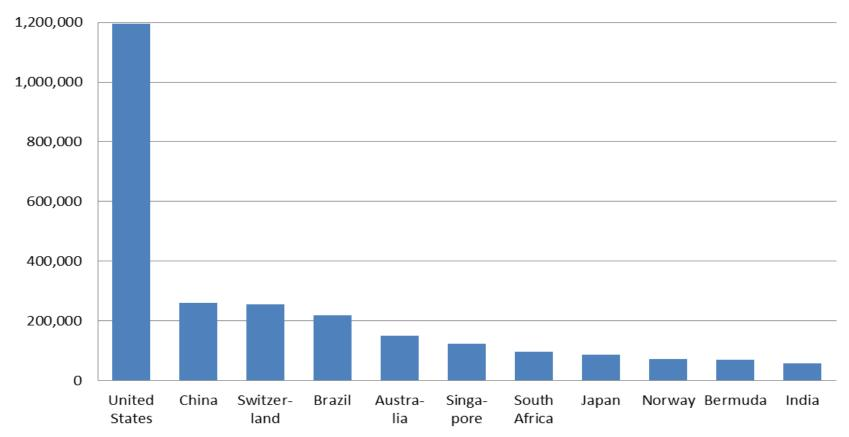


Source: Eurostat

Maria Helena Figueira



EU foreign affiliates (turnover in millions of €)



Maria Helena Figueira

Source: Eurostat



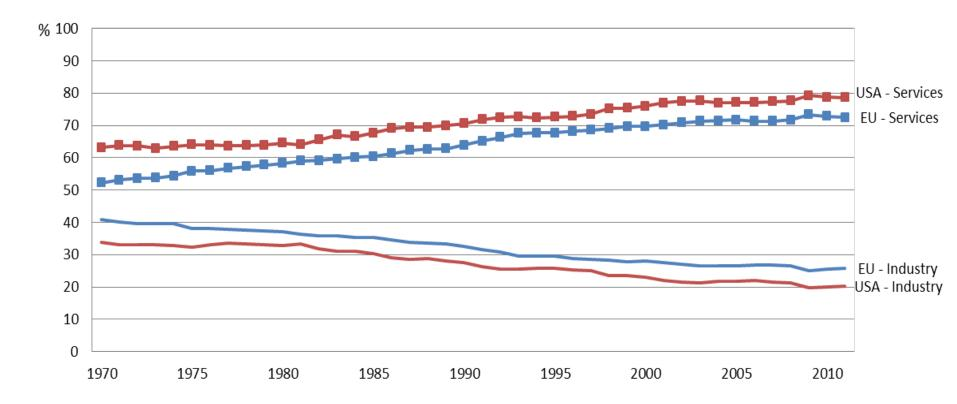
Growing (trade in) services



Maria Helena Figueira

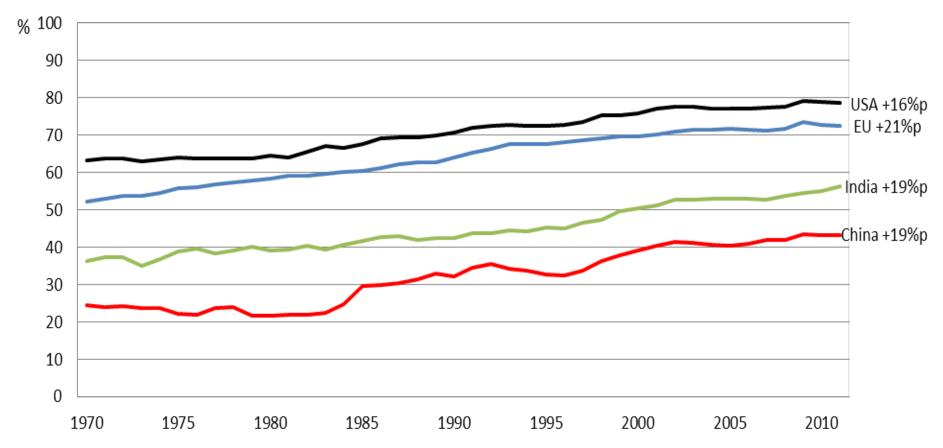


Structure of the economy (main sectors share of GDP)



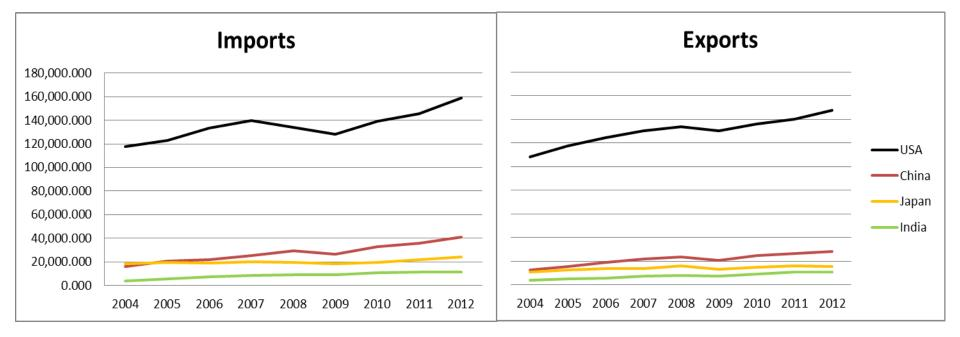


The growing services sector (services share of GDP)





EU international trade in Services (millions of €)



Source: UNstat

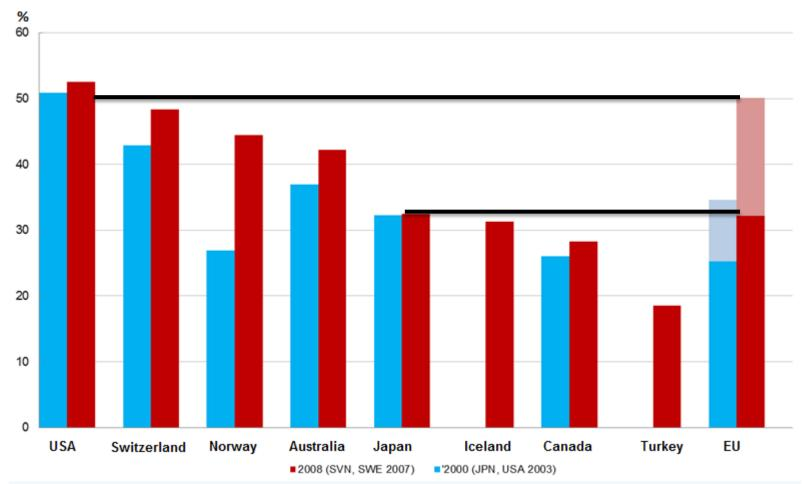


Services embodied in industry





Share of services in industry

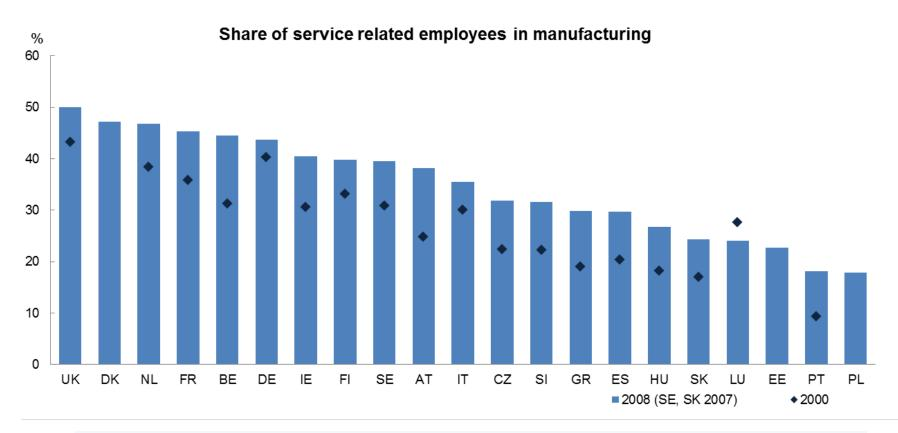


Source : OECD calculations, based on EU Labour Force Survey; US Current Population Survey; Australian, Canadian and Japanese labour force surveys, May 2011.

Maria Helena Figueira



Services embodied in industry



Source : OECD calculations, based on EU Labour Force Survey

Maria Helena Figueira



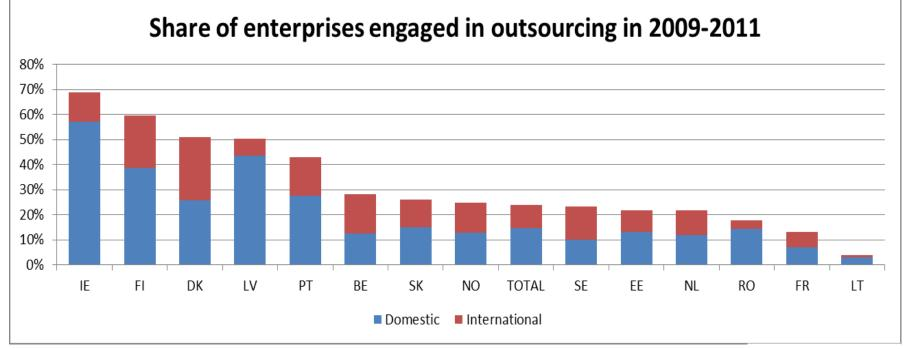
Global Value Chains



Maria Helena Figueira



Outsourcing by country



Source: Eurostat

Maria Helena Figueira



International outsourincg by country

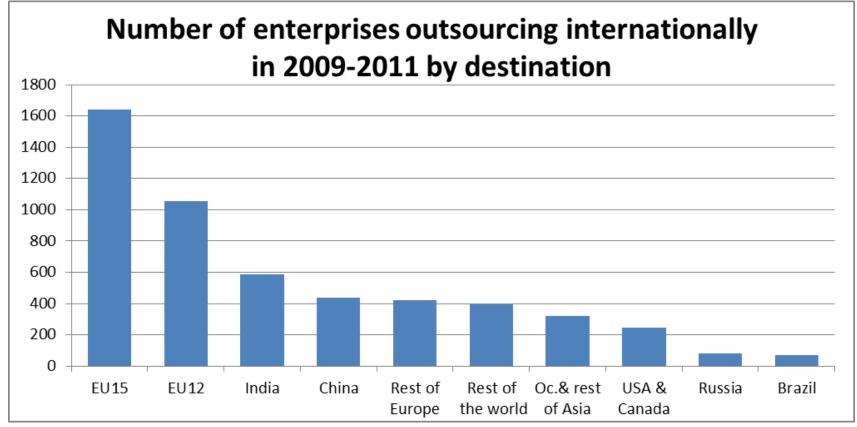


Source: Eurostat

Maria Helena Figueira



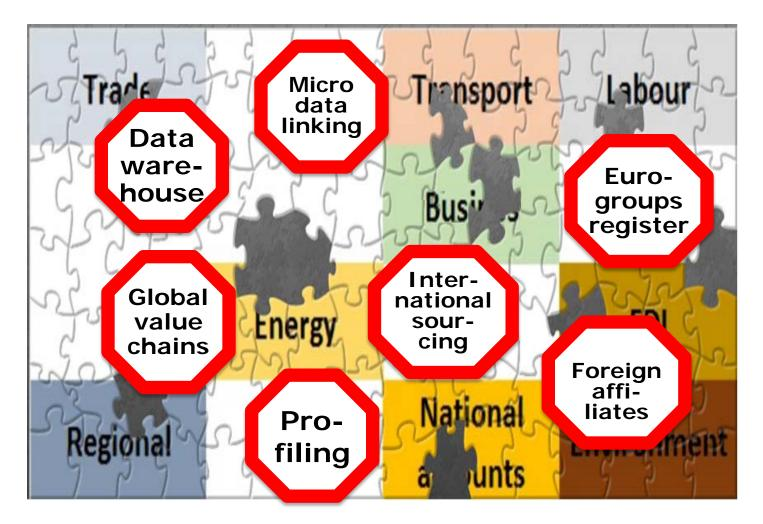
Intra EU international outsourcing remains dominant



Source: Eurostat

Maria Helena Figueira





Maria Helena Figueira



- MEETS program as a whole takes issues related to globalisation into account, for example when re-defining the statistical units based on the results of the ESSnets Consistency and Profiling
- MEETS projects:
- Consistency
 - emerging architecture of integrated production systems for business statistics calls for harmonisation of concepts, definitions and methodologies
 - users can use and compare statistics from different sources



- Euro Groups Registers
 - EGR aims at providing consistent and coordinated survey frames for high quality statistics relating to globalisation
- Profiling
 - develop, test and implement a common methodology for the profiling of large and complex multinational enterprise groups
- Data warehousing
 - data warehousing and micro data linking in the production of business statistics
- Global Value Chains
 - some survey results shown above and tomorrow a session dedicated to GVC results on survey, Micro data linking, Economic Globalisation Indicators

Maria Helena Figueira





- Sturgeon report
 - Sturgeon report with its recommendations provides scientific input to strategic discussions and to the development of statistics on global value chains and economic globalisation within the ESS
- FRIBS Framework Regulation Integrating Business Statistics
 - Purpose is to establish a common legal framework for the systematic collection, compilation, data access and dissemination of European business statistics
- MEETS projects results and Sturgeon report provide important input to FRIBS







Thank you for your attention

Maria Helena Figueira